
PARTS MANUAL 88 Rim Devices





Index

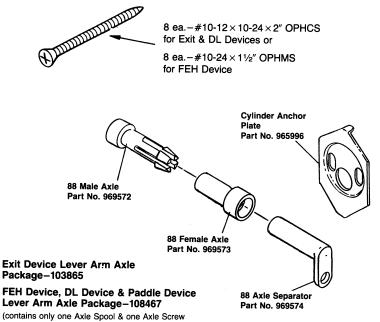
Introduction 2
Device Specifications 3
Mounting Hardware and Auxiliary
Items 3
Conversion Kits 3
Parts List-EO-DT-NL
Functions 5 thru 8
Parts List-K/L9 thru 12
Parts List-TP13 thru 16
Parts List-K2 17, 18
Parts List-TP2 19, 20
Parts List NL-HB 21, 22
Backplate Assy 23, 24
Paddle Devices25
Product Maintenance26

Strike and Mullion Applications

Strike	Projection	Mullion	Min. Stile
299/299F	¹³ ⁄16″	4954	4 ¹ ¹ / ₁₆ "
268	¹³ ⁄16″	9954	4 ¹ 1⁄16″
268	¹³ ⁄16″	DL-4954	4 ¹¹ /16"
299/299F	¹³ ⁄16″	5254/5654	41/4"
264	9⁄16″	4954	47⁄16″
264	^{9/} 16″	5254/5654	4″
268	¹³ / ₁₆ ″	DL-5254/DL5654	41/4"
1606	3⁄8″	1654	41/4"
1408	0″	5554/5754	31/16″

Exit & DL Device Mounting Screw Package-900500

FEH Device Mounting Screw Package-900557



Introduction

This Manual contains product specifications, a complete listing of replaceable parts and assemblies, and general maintenance information for the 88 Rim Exit Devices, Deadlocking 88 Rim Exit Devices (DL) and Rim Fire Exit Hardware Devices (FEH) and their auxiliary components. For your convenience, the Parts Lists refer directly to the product illustrations. The assemblies are represented by letters and the component parts are represented by numbers. The parts lists also show the quantity of parts or assemblies required for each device.

For the best possible service when ordering replacement parts or assemblies, please provide the following information:

- Part or Assembly number
- Description
- Quantity needed
- Finish desired (if available finished)
- Delivery information

Send orders to:

Von Duprin

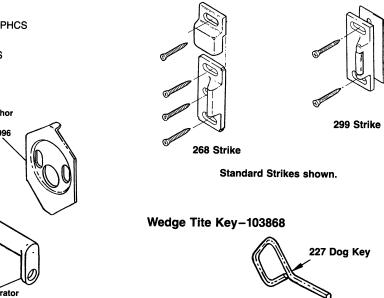
2720 Tobey Drive Indianapolis, Indiana 46219 (317) 897-9944

or contact your local Von Duprin distributor or sales representative.

© 1991, Von Duprin, Inc.

Single Door Strike Applications

Strike	Projection	Min. Stile
299/299F	¹³ /16″	43⁄8″
264	9⁄16″	41⁄8″
1606	3⁄8″	315/16"
268	¹³ / ₁₆ ″	43⁄8″



Assy.)

Device Features:

- 1. Brass, aluminum or stainless steel base materials.
- Available with deadlocking (DL & FEH devices).
- 3. Hex Key Dogging (except FEH Devices).
- 4. Highly durable.
- 5. Devices are reversible in field (except Double Cyl., DL & FEH).
- Crossbars available in (SSKD) stock sizes of 36" for up to 3'8" doors and 42" for up to 4'3" doors.
- 7. Complies with ANSI 156.3-Grade 1 Standards (1978).
- 8. Designed for use on stock hollow metal doors (Type 161 & 86) when used with 880 trim.

Device Finishes

U.S. Std. Ref.	BHMA Ref.	Description
US3	605	Polished Brass-Lacquered
US4	606	Dull Brass-Lacquered
US9	611	Polished Bronze-Lacquered
*US10	612	Dull Bronze-Lacquered
US10A		Dull Bronze-No Lacquer
US10B	613	Dull Bronze-Oxidized-Oil Rubbed
US26	625	Polished Chrome
*US26D	626	Dull Chrome
***US27	627	Satin, Lacquered Aluminum (Except FEH)
US32	629	Polished Stainless Steel
***US32D	630	Satin Stainless Steel

*Denotes Standard Finishes

***Finish no longer available

Note: Some device options are no longer available. The illustrations for these options will be marked "Discontinued" and are for reference by owners with existing products.

Device Dimensions:

Crossbar Tubing	1″ O.D.
Crossbar Height from finished floor	36 ¹³ ⁄16″
Crossbar Projection-Neutral	47⁄8″
Crossbar Projection-Depressed	4″
Center Case	4″× ¹⁵ ⁄16″
End Case	4″× ¹⁵ ⁄16″

Door and Frame Specifications:

Door Thickness
Door & Frame
Material Hollow Metal, Wood, Composite
Door Opening-
Single Door
Double Door
(Depending on Mullion used)
Stile Width-Single Door 4" to Flush
Double Door
Stop Height 1/2" & 5/8"

Device Functions

Function	Device
EO – Exit Only DT – Dummy Trim NL – Night Latch TP – Thumbpiece K – Knob L – Lever	88 Rim DL 88 Rim 88 Rim FEH
TP-2 – Thumbpiece with Dbl. Cyl. Locking K-2 – Knob with Double Cylinder Locking NL-HB – Night Latch with Bolt Hold Back	88 Rim
E –Electric Locking (TP, K & L Functions Only)	88 Rim DL 88 Rim 88 Rim FEH

Device Mounting Hardware:

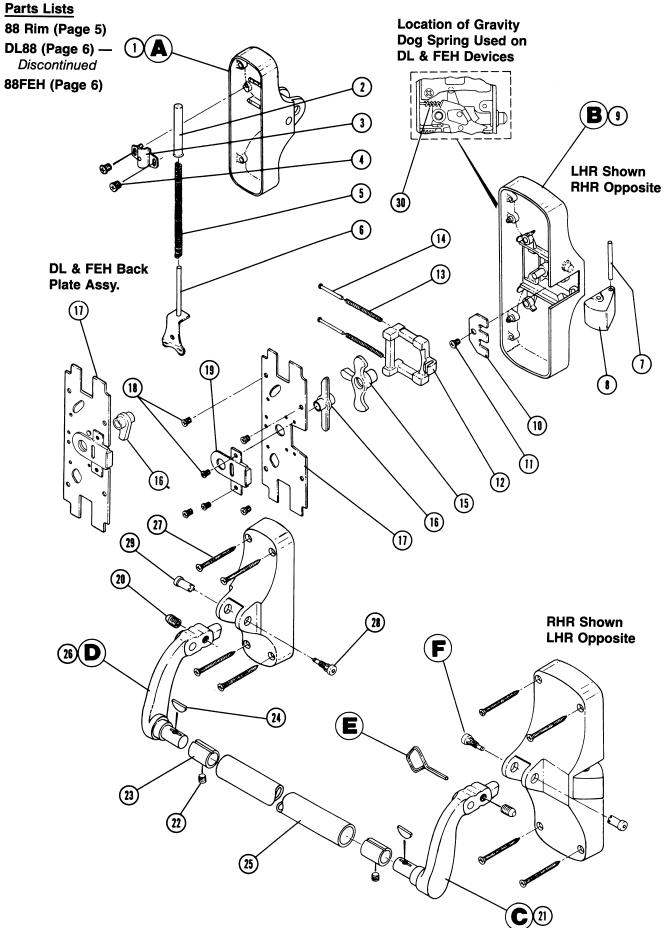
- 4-#10-12×#10-24 Combination Screws (End Case)-Exit & DL Device
- 4-#10-12×#10-24 Combination Screws (Center Case)-Exit & DL Device
- 8-#425 Sex Bolts (For EO Function)-Optional
- 4-#425 Sex Bolts (When 880 Trim is used)-Optional
- 4-#10-24 Machine Screws (End Case)-FEH Device
- 4-#10-24 Machine Screws (Center Case)-FEH Device
- Note: Sex Bolt application is optional and when specified is supplied with #10-24 Machine Screws.

Auxiliary Items:

- 1. 299 Strike-Code No. 030298 (Exit Device only) The 299 Strike is a cast zinc roller strike furnished standard in black. Plated strikes to match device finishes are available as optional.
- 268 Strike Code No. 030209 (DL & FEH devices)
 The 268 Strike is a stainless steel roller strike and is finished to match device finishes.
- 3. Conversion Kits (Exit Device/FEH Device)
 - A. 88CK-TP/88CK-TP-F
 To convert EO, DT or NL device to thumbpiece operation. Kit includes TP trim.
 - B. 88CK-NL/88CK-NL-F To convert TP to night-latch action. Kit includes NL trim.
 - C. 88CK-K/88CK-K-F To convert to knob operation. Kit includes K trim.

Note: Center Cases for FEH Devices are Stainless Steel only (plated to match Device finish).

88 Rim Devices (EO, DT, NL)



Parts List-88 Rim Device-EO, DT, NL Reference Illustration-Page 4

Item	Qty.	Part No.	Description	
Α	1	101713	End Case AssyBrz.	х
Α	1	101714	End Case AssyAlum.	х
Α	1	101715	End Case AssySt. Stl.	Х
В	1	101662	Center Case AssyBronze	х
в	1	101663	Center Case AssyAlum.	Х
в	1	101664	Center Case AssySt. Stl.	x
С	1	100744	Lever Arm AssyRH Brz.	Х
С	1	100747	Lever Arm AssyRH Alum.	х
С	1	101486	Lever Arm AssyRH St. Stl.	Х
D	1	100729	Lever Arm AssyLH Brz.	Х
D	1	100746	Lever Arm AssyLH Alum.	x
D	1	101487	Lever Arm AssyLH St. Stl.	x
Е	1	103868	Wedge Tite Key	
F	1	103865	Lever Arm Axle Package	
1	1	960517	End Case-Brz.	х
1	1	960518	End Case-Alum.	x
1	1	960519	End Case-St. Stl.	x
2	1	951081	Spring Tube	
3	1	951910	Spring Tube Bracket	
4	2	963094	#8-32×5⁄16 PPHMS-Thd. Form.	
5	1	953630	Spring	
6	1	107682	Spring Stop Sub-Assy.	
7	1	945501	Latch Bolt Axle	
8	1	100751	Latch Bolt Sub-Assy.	X
9	1	101653	Center Case Sub-AssyBrz.	Х
9	1	101654	Center Case Sub-AssyAlum.	Х
9	1	101655	Center Case Sub-AssySt. Stl.	х
10	1	960675	Latch Retainer Plate	
11	1	963098	#10–24 \times 5/16" Lg. PPHMS–Thd. Form.	
12	2	952280	Latch Tail	
13	2	966762	Latch Tail Spring	
14	2	963099	1⁄8″×11⁄4″ Lg. Rd. Hd. Rivet	
15	1	951960	Master Cam	
16	1	951970	NL Cylinder Cam	

Item	Qty.	Part No.	Description	
17	1	952160	Back Plate	
18	6	963094	#8-32×5⁄16″ Lg. PPHMS–Thd. Form.	
19	1	960856	Auxiliary Back Plate-Brz.	x
19	1	960857	Auxiliary Back Plate-Alum.	x
20	1	968485	Dog Screw	
21	1	101444	Lever Arm & Adaptor AssyRH-Brz.	x
21	1	101446	Lever Arm & Adaptor AssyRH-Alum.	х
21	1	101479	Lever Arm & Adaptor AssyRH-St. Stl.	x
22	1	963851	Wedge Tite Adaptor Screw (⁵⁄₁₅″−18″×⁵⁄₅″ Set Scr.)	
23	1	965676	Tube Attaching Ring	
24	1	956520	Attaching Ring Wedge	
25	1	060275	Cross Bar Tube-Std271/2" Lg.	Х
25	1	061275	Cross Bar Tube-Knurled-Std 271/2" Lg.	x
25	1	060295	Cross Bar Tube-Std291/2" Lg.	х
25	1	061295	Cross Bar Tube-Knurled 291/2" Lg.	x
25	1	060360	Cross Bar Tube-Std. 36" Lg.	х
25	1	061360	Cross Bar Tube-Knurled 36" Lg.	x
25	1	060420	Cross Bar Tube-Std. 42" Lg.	х
25	1	061420	Cross Bar Tube-Knurled 42" Lg.	x
25	1	060500	Cross Bar Tube-Custom (Longer than 42")	x
25	1	061500	Cross Bar Tube-Custom-Knurled (Longer than 42")	x
26	1	101445	Lever Arm & Adaptor AssyLH-Brz.	х
26	1	101447	Lever Arm & Adaptor AssyLH-Alum.	х
26	1	101480	Lever Arm & Adaptor AssyLH-St. Stl.	х
27*	8	965291	#10-12×10-24×2 OPHCS-Brz.	х
27*	8	965292	#10-12×10-24×2 OPHCS– St. Stl.–Alum.	х
28**	2	969572	88 Axle-Male	
29**	2	969573	88 Axle-Female	
*	1	900500	Mounting Screw Package	х
**	1	103865	Lever Arm Axle Package	

Parts List-DL88 Rim Device -EO, DT, NL Reference Illustration-Page 4

Item	Qty.	Part No.	Description	
А	1	106177	End Case AssyBrz.	x
A	1	106178	End Case AssyAlum.	x
A	1	106179	End Case AssySt. Stl.	x
В*	1	103272	Center Case AssyRH-Brz.	х
В*	1	103273	Center Case AssyRH-Alum.	x
В*	1	103274	Center Case AssyRH-St. Stl.	х
В*	1	103275	Center Case AssyLH-Brz.	x
В*	1	103276	Center Case AssyLH-Alum.	х
В*	1	103277	Center Case AssyLH-St. Stl.	x
C*	1	106110	Lever Arm AssyRH-Brz.	x
C*	1	106111	Lever Arm AssyRH-Alum.	х
C*	1	106112	Lever Arm AssyRH-St. Stl.	х
D*	1	106113	Lever Arm AssyLH-Brz.	х
D*	1	106114	Lever Arm AssyLH-Alum.	х
D*	1	106115	Lever Arm AssyLH-St. Stl.	х
Е	1	103868	Wedge Tite Key	
F	1	108467	Lever Arm Axle Package	
6	1	106180	Spring Guide Stop Assy.	
8	1	101590	Latch Bolt Sub-Assy.	
16	1	960345	NL Cylinder Cam	
17	1	102393	Back Plate AssyRH-Brz.	х
17	1	102394	Back Plate AssyLH-Brz.	х
30	1	965322	Gravity Dog Spring	
*			Item B, Ctr. Cs. Assy. and Item C or D,	
			Lever Arm Assy. must be ordered together.	
			They cannot be sold as separate items.	
**	1	900500	Mounting Screw Package	х
***	1	108467	Lever Arm Axle Package	

X designates items that are finished.

Parts List-88 Rim FEH Device -EO, DT, NL

Reference Illustration-Page 4

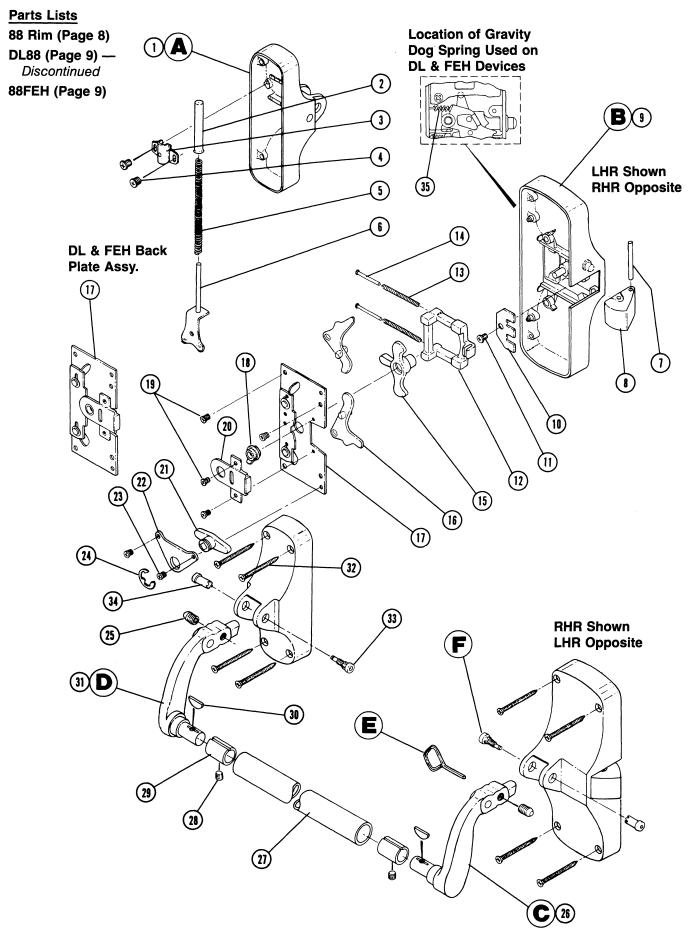
Item	Qty.	Part No.	Description	
A	1	106174	End Case AssyBrz.	x
Α	1	106175	End Case AssyAlum.	х
Α	1	106176	End Case AssySt. Stl.	x
В*	1	101593	Center Case AssyRH	х
B*	1	101594	Center Case AssyLH	х
C*	1	106118	Lever Arm AssyRH-Brz.	х
C*	1	106119	Lever Arm AssyRH-Alum.	х
C*	1	106125	Lever Arm AssyRH-St. Stl.	х
D*	1	106122	Lever Arm AssyLH-Brz.	x
D*	1	106123	Lever Arm AssyLH-Alum.	X
D*	1	106127	Lever Arm AssyLH-St. Stl.	x
E*	1	103868	Wedge Tite Key	
F*	1	108467	Lever Arm Axle Package	Π
				Π
				\square
1	1	960912	End Case-Brz.	X
1	1	960913	End Case-Alum.	x
1	1	960914	End Case-St. Stl.	x
6	1	106180	Spring Stop Assy.	
8	1	101590	Latch Bolt Sub-Assy.	
16	1	960345	NL Cylinder Cam	
17	1	102393	Back Plate AssyRH-Brz.	х
17	1	102394	Back Plate AssyLH-Brz.	х
27**	8	963002	#10-24×111/2" OPHMS	х
30	1	965322	Gravity Dog Spring	х
		_		
*			Item B, Ctr. Cs. Assy. and Item C or D,	
			Lever Arm Assy. must be ordered together.	
			They cannot be sold as separate items.	
**	1	900577	Mounting Screw Package	х
***	1	108467	Lever Arm Axle Package	

X designates items that are finished.

Note: For ordering parts provide the part number, description, total quantity and finish required. See page 5 for items 2 thru 5, 7, 10, 11, 13, 14, 18, 22 thru 25, 28 & 29.

Note: For ordering parts provide the part number, description, total quantity and finish required. See page 5 for items 1 thru 5, 7, 10, 11, 13, 14, 18, 20, 22 thru 25, 27, 28 & 29.

88 Rim Devices (K/L)



Parts List-88 Rim Device-K/L Reference Illustration-Page 7

Item	Qty.	Part No.	Description	
A	1	101713	End Case AssyBrz.	x
Α	1	101714	End Case AssyAlum.	x
Α	1	101715	End Case AssySt. Stl.	X
в	1	104154	Center Case AssyRH-Brz.	x
в	1	104155	Center Case AssyRH-Alum.	x
в	1	104156	Center Case AssyRH-St. Stl.	x
С	1	100744	Lever Arm AssyRH	x
С	1	100747	Lever Arm AssyRH	x
С	1	101486	Lever Arm AssyRH	х
D	1	100729	Lever Arm AssyLH	x
D	1	100746	Lever Arm AssyLH	x
D	1	101487	Lever Arm AssyLH	Х
E	1	103868	Wedge Tite Key	
F	1	103865	Lever Arm Axle Pack	
1	1	960517	End Case-Brz.	х
1	1	960518	End Case-Alum.	х
1	1	960519	End Case-St. Stl.	х
2	1	951081	Spring Tube	
3	1	951910	Spring Tube Bracket	
4	2	963094	#8-32×5⁄16" PPHMS-Thd. Form.	
5	1	953630	Spring	
6	1	107682	Spring Stop Sub-Assy.	
7	1	945501	Latch Bolt Axle	
8	1	100751	Latch Bolt Sub-Assy.	х
9	1	101653	Center Case Sub-AssyBrzLH & RH	х
9	1	101654	Center Cash Sub-AssyAlumLH & RH	х
9	1	101655	Center Case Sub-AssySt. StlLH & RH	х
10	1	960675	Latch Retainer Plate	
11	1	963098	#10-24 \times 5/16" Lg. PPHMS–Thd. Form.	
12	2	952280	Latch Tail	
13	2	966762	Latch Tail Spring	
14	2	963099	1⁄8″×11⁄4″ Lg. Rd. Hd. Rivet	
15	1	951960	Master Cam	
16	1	965420	Knob Cam Lift	
17	1	104150	Back Plate Sub-Assy.	
18	1	965506	K Cylinder Cam	

Item	Qty.	Part No.	Description	
19	5	963094	#8-32×5⁄1₀″ Lg. PPHMS–Thd. Form.	
20	1	965503	Auxiliary Back Plate	x
21	1	951950	Knob Cam	
22	1	965418	Knob Cam Bracket	
23	1	963712	#8-32×¾″ Lg. PPHMS−Thd. Form.	
24	1	963103	Snap Ring-Truarc #5133-62	
25	2	968485	Dog Screw	
26	1	101444	Lever Arm & Adaptor AssyRH-Brz.	х
26	1	101446	Lever Arm & Adaptor AssyRH-Alum.	х
26	1	101479	Lever Arm & Adaptor AssyRH-St. Stl.	х
27	1	060275	Cross Bar Tube-Std271/2" Lg.	ŀ
27	1	061275	Cross Bar Tube-Knurled-271/2" Lg.	\square
27	1	060295	Cross Bar Tube-Std291/2" Lg.	
27	1	061295	Cross Bar Tube-Knurled-291/2" Lg.	
27	1	060360	Cross Bar Tube-Std36" Lg.	
27	.1	061360	Cross Bar Tube-Knurled-36" Lg.	
27	1	060420	Cross Bar Tube-Std42" Lg.	
27	1	061420	Cross Bar Tube-Knurled-42" Lg.	
27	1	060500	Cross Bar Tube-Custom- (Longer than 42")	
27	1	061500	Cross Bar Tube-Custom-Knurled- (Longer than 42")	
28	2	963851	Wedge Tite Adapt. Screw (⁵/₁e″-18×⁵⁄₀″ Set Scr.)	
29	2	965676	Tube Attaching Ring	
30	2	956520	Attaching Ring Wedge	
31	1	101445	Lever Arm & Adaptor AssyLH-Brz.	х
31	1	101447	Lever Arm & Adaptor AssyLH-Alum.	х
31	1	101480	Lever Arm & Adaptor AssyLH-St. Stl.	х
32*	8	965291	#10-12×10-24×2 OPHCS-Brz.	
32*	8	955292	#10-12×10-24×2 OPHCS-St. Stl.	
33**	2	969572	88 Axle-Male	
34**	2	969573	88 Axle-Female	
*	1	900500	Mounting Screw Package	х
**	1	103865	Lever Arm Axle Package	

Parts List-DL88 Rim Device-K/L

Reference Illustration-Page 7

A 1 106178 End Case AssyAlum. X A 1 106179 End Case AssyAlum. X A 1 106179 End Case AssySt. Stl. X B* 1 104166 Center Case AssyRH-Brz. X B* 1 104167 Center Case AssyRH-Alum. X B* 1 104167 Center Case AssyRH-Alum. X B* 1 104169 Center Case AssyLH-Alum. X B* 1 104170 Center Case AssyLH-Alum. X C* 1 106110 Lever Arm AssyRH-St. Stl. X C* 1 106111 Lever Arm AssyRH-Alum. X C* 1 106113 Lever Arm AssyLH-Brz. X D* 1 106113 Lever Arm AssyLH-Mum. X D* 1 106114 Lever Arm AssyLH-St. Stl. X D* 1 106115 Lever Arm AssyLH-St. Stl. X E <t< th=""><th>Item</th><th>Qty.</th><th>Part No.</th><th>Description</th><th></th></t<>	Item	Qty.	Part No.	Description	
A 1 106179 End Case AssySt. Stl. X B* 1 104166 Center Case AssyRH-Brz. X B* 1 104167 Center Case AssyRH-Alum. X B* 1 104168 Center Case AssyRH-Alum. X B* 1 104169 Center Case AssyLH-Brz. X B* 1 104169 Center Case AssyLH-Brz. X B* 1 104170 Center Case AssyLH-Alum. X B* 1 104171 Center Case AssyLH-Alum. X C* 1 106110 Lever Arm AssyRH-Brz. X C* 1 106111 Lever Arm AssyRH-Alum. X C* 1 106112 Lever Arm AssyLH-Alum. X D* 1 106113 Lever Arm AssyLH-Brz. X D* 1 106115 Lever Arm AssyLH-St. Stl. X E 1 108467 Lever Arm AssyLH-St. Stl. X E 1 108467 Lever Arm Axie Package X 1	A	1	106177	End Case AssyBrz.	X
B* 1 104166 Center Case AssyRH-Brz. X B* 1 104167 Center Case AssyRH-Alum. X B* 1 104168 Center Case AssyRH-Alum. X B* 1 104169 Center Case AssyLH-Alum. X B* 1 104169 Center Case AssyLH-Brz. X B* 1 104170 Center Case AssyLH-Alum. X B* 1 104171 Center Case AssyLH-Alum. X C* 1 106110 Lever Arm AssyRH-Brz. X C* 1 106111 Lever Arm AssyRH-Brz. X C* 1 106113 Lever Arm AssyLH-Hardum. X D* 1 106113 Lever Arm AssyLH-Hardum. X D* 1 106115 Lever Arm AssyLH-St. Stl. X E 1 103868 Wedge Tite Key C F 1 108467 Lever Arm Axle Package Q G <th< td=""><td>A</td><td>1</td><td>106178</td><td>End Case AssyAlum.</td><td>х</td></th<>	A	1	106178	End Case AssyAlum.	х
B* 1 104167 Center Case AssyRH-Alum. X B* 1 104168 Center Case AssyRH-St. Stl. X B* 1 104169 Center Case AssyLH-Brz. X B* 1 104170 Center Case AssyLH-Brz. X B* 1 104170 Center Case AssyLH-Brz. X C* 1 106110 Lever Arm AssyRH-Alum. X C* 1 106111 Lever Arm AssyRH-Brz. X C* 1 106111 Lever Arm AssyRH-Alum. X D* 1 106113 Lever Arm AssyLH-St. Stl. X D* 1 106114 Lever Arm AssyLH-Alum. X D* 1 106115 Lever Arm AssyLH-St. Stl. X E 1 108467 Lever Arm AssyLH-St. Stl. X D* 1 108467 Lever Arm AssyLH-St. Stl. X E 1 108467 Lever Arm AssyLH-St. Stl. X <th< td=""><td>A</td><td>1</td><td>106179</td><td>End Case AssySt. Stl.</td><td>X</td></th<>	A	1	106179	End Case AssySt. Stl.	X
B* 1 104168 Center Case AssyRH-St. Stl. X B* 1 104169 Center Case AssyLH-Brz. X B* 1 104170 Center Case AssyLH-Brz. X B* 1 104170 Center Case AssyLH-Brz. X B* 1 104170 Center Case AssyLH-Alum. X C* 1 106110 Lever Arm AssyRH-Brz. X C* 1 106111 Lever Arm AssyRH-HBrz. X C* 1 106112 Lever Arm AssyRH-HBrz. X D* 1 106113 Lever Arm AssyLH-HBrz. X D* 1 106114 Lever Arm AssyLH-Brz. X D* 1 106115 Lever Arm AssyLH-St. Stl. X E 1 108467 Lever Arm Axle Package 2 G 1 106180 Spring Stop Assy. X 1 106180 Spring Stop Assy. X 1 101590 Latch	B*	1	104166	Center Case AssyRH-Brz.	x
B* 1 104169 Center Case AssyLH-Brz. X B* 1 104170 Center Case AssyLH-Alum. X B* 1 104171 Center Case AssyLH-Alum. X C* 1 106110 Lever Arm AssyRH-Brz. X C* 1 106111 Lever Arm AssyRH-Brz. X C* 1 106112 Lever Arm AssyRH-Alum. X C* 1 106113 Lever Arm AssyRH-Alum. X D* 1 106114 Lever Arm AssyLH-Brz. X D* 1 106115 Lever Arm AssyLH-St. Stl. X D* 1 106114 Lever Arm AssyLH-St. Stl. X E 1 108467 Lever Arm Axle Package I F 1 108467 Lever Arm Axle Package I G 1 106180 Spring Stop Assy. X G 1 106180 Spring Stop Assy. X 1 104150	B*	1	104167	Center Case AssyRH-Alum.	Ň
B* 1 104170 Center Case AssyLH-Alum. X B* 1 104171 Center Case AssyLH-Alum. X C* 1 106110 Lever Arm AssyRH-St. Stl. X C* 1 106111 Lever Arm AssyRH-Brz. X C* 1 106112 Lever Arm AssyRH-Alum. X C* 1 106112 Lever Arm AssyRH-St. Stl. X D* 1 106113 Lever Arm AssyLH-Brz. X D* 1 106114 Lever Arm AssyLH-Brz. X D* 1 106115 Lever Arm AssyLH-Alum. X E 1 106186 Wedge Tite Key X F 1 108467 Lever Arm Axle Package X G6 1 106180 Spring Stop Assy. X 17 1 104150 Back Plate Sub-Assy. X 17 1 104150 Back Plate Sub-Assy. X 1 965322	B*	1	104168	Center Case AssyRH-St. Stl.	x
B* 1 104171 Center Case AssyLH-St. Stl. X C* 1 106110 Lever Arm AssyRH-Brz. X C* 1 106111 Lever Arm AssyRH-Brz. X C* 1 106112 Lever Arm AssyRH-Alum. X C* 1 106113 Lever Arm AssyRH-St. Stl. X D* 1 106113 Lever Arm AssyLH-Brz. X D* 1 106114 Lever Arm AssyLH-Brz. X D* 1 106115 Lever Arm AssyLH-St. Stl. X E 1 1061616 Lever Arm AssyLH-St. Stl. X E 1 108467 Lever Arm AssyLH-St. Stl. X E 1 108467 Lever Arm Axle Package I I 106180 Spring Stop Assy. X I 6 1 106180 Spring Stop Assy. X 17 1 104150 Back Plate Sub-Assy. X 17 1	B*	1	104169	Center Case AssyLH-Brz.	X
C* 1 106110 Lever Arm AssyRH-Brz. X C* 1 106111 Lever Arm AssyRH-Alum. X C* 1 106112 Lever Arm AssyRH-Alum. X C* 1 106113 Lever Arm AssyRH-St. Stl. X D* 1 106113 Lever Arm AssyLH-Brz. X D* 1 106114 Lever Arm AssyLH-Brz. X D* 1 106115 Lever Arm AssyLH-Alum. X D* 1 106115 Lever Arm AssyLH-St. Stl. X E 1 108467 Lever Arm AssyLH-St. Stl. X E 1 108467 Lever Arm Axle Package 2 G 1 106180 Spring Stop Assy. 3 6 1 106180 Spring Stop Assy. 3 7 1 104150 Back Plate Sub-Assy. 3 35 1 965322 Gravity Dog Spring 3 ** Item B, Ctr. Cs. Assy. and	B*	1	104170	Center Case AssyLH-Alum.	х
C* 1 106111 Lever Arm AssyRH-Alum. X C* 1 106112 Lever Arm AssyRH-St. Stl. X D* 1 106113 Lever Arm AssyLH-Brz. X D* 1 106114 Lever Arm AssyLH-Brz. X D* 1 106115 Lever Arm AssyLH-Alum. X D* 1 106115 Lever Arm AssyLH-Alum. X E 1 106180 Wedge Tite Key X F 1 108467 Lever Arm Axle Package X 6 1 106180 Spring Stop Assy. X 8 1 101590 Latch Bolt Sub-Assy. X 17 1 104150 Back Plate Sub-Assy. X 35 1 965322 Gravity Dog Spring X * Item B, Ctr. Cs. Assy. and Item C, or D, Lever Arm Assy. must be ordered together. ** 1 900500 Mounting Screw Package X	B*	1	104171	Center Case AssyLH-St. Stl.	х
C* 1 106112 Lever Arm AssyRH-St. Stl. X D* 1 106113 Lever Arm AssyLH-Brz. X D* 1 106114 Lever Arm AssyLH-Alum. X D* 1 106115 Lever Arm AssyLH-Alum. X D* 1 106115 Lever Arm AssyLH-St. Stl. X E 1 108467 Lever Arm Axle Package I F 1 108467 Lever Arm Axle Package I 6 1 106180 Spring Stop Assy. I 6 1 106180 Spring Stop Assy. X 17 1 104150 Back Plate Sub-Assy. X 35 1 965322 Gravity Dog Spring I * Item B, Ctr. Cs. Assy. and Item C, or D, Lever Arm Assy. must be ordered together. ** 1 900500 Mounting Screw Package X	C*	1	106110	Lever Arm AssyRH-Brz.	х
D* 1 106113 Lever Arm AssyLH-Brz. X D* 1 106114 Lever Arm AssyLH-Alum. X D* 1 106115 Lever Arm AssyLH-Alum. X D* 1 106115 Lever Arm AssyLH-St. Stl. X E 1 103868 Wedge Tite Key X F 1 108467 Lever Arm Axle Package X G 1 106180 Spring Stop Assy. X 6 1 106180 Spring Stop Assy. X 17 1 104150 Back Plate Sub-Assy. X 17 1 104150 Back Plate Sub-Assy. X 35 1 965322 Gravity Dog Spring X * Item B, Ctr. Cs. Assy. and Item C, or D, Lever Arm Assy. must be ordered together. ** 1 900500 Mounting Screw Package X	C*	1	106111	Lever Arm AssyRH-Alum.	х
D* 1 106114 Lever Arm AssyLH-Alum. X D* 1 106115 Lever Arm AssyLH-St. Stl. X E 1 103868 Wedge Tite Key X F 1 108467 Lever Arm Axle Package X G 1 108467 Lever Arm Axle Package X G 1 106180 Spring Stop Assy. X 6 1 106180 Spring Stop Assy. X 17 1 104150 Back Plate Sub-Assy. X 35 1 965322 Gravity Dog Spring X * Item B, Ctr. Cs. Assy. and Item C, or D, X ** Item B, Ctr. Cs. Assy. must be ordered together. ** 1 900500 Mounting Screw Package X	C*	1	106112	Lever Arm AssyRH-St. Stl.	х
D* 1 106115 Lever Arm AssyLH-St. Stl. X E 1 103868 Wedge Tite Key X F 1 108467 Lever Arm Axle Package X G 1 106180 Spring Stop Assy. X 8 1 101590 Latch Bolt Sub-Assy. X 17 1 104150 Back Plate Sub-Assy. X 35 1 965322 Gravity Dog Spring X ** 1 Item B, Ctr. Cs. Assy. and Item C, or D, X ** 1 Lever Arm Assy. must be ordered together. X *** 1 900500 Mounting Screw Package X	D*	1	106113	Lever Arm AssyLH-Brz.	x
E 1 103868 Wedge Tite Key F 1 108467 Lever Arm Axle Package 6 1 106180 Spring Stop Assy. 6 1 106180 Spring Stop Assy. 8 1 101590 Latch Bolt Sub-Assy. X 17 1 104150 Back Plate Sub-Assy. X 35 1 965322 Gravity Dog Spring Image: Comparison of the text of the text of text	D*	1	106114	Lever Arm AssyLH-Alum.	х
F 1 108467 Lever Arm Axle Package 6 1 106180 Spring Stop Assy. 8 1 101590 Latch Bolt Sub-Assy. 17 1 104150 Back Plate Sub-Assy. 35 1 965322 Gravity Dog Spring * Item B, Ctr. Cs. Assy. and Item C, or D, Lever Arm Assy. must be ordered together. They cannot be sold as separate items. ** 1 900500 Mounting Screw Package X	D*	1	106115	Lever Arm AssyLH-St. Stl.	х
6 1 106180 Spring Stop Assy. 8 1 101590 Latch Bolt Sub-Assy. X 17 1 104150 Back Plate Sub-Assy. X 35 1 965322 Gravity Dog Spring Image: Comparison of the state of the	Е	1	103868	Wedge Tite Key	
8 1 101590 Latch Bolt Sub-Assy. X 17 1 104150 Back Plate Sub-Assy. X 35 1 965322 Gravity Dog Spring X * Image: State Sub-Assy. X X * Item B, Ctr. Cs. Assy. and Item C, or D, X Itever Arm Assy. must be ordered together. X X ** 1 900500 Mounting Screw Package X	F	1	108467	Lever Arm Axle Package	
8 1 101590 Latch Bolt Sub-Assy. X 17 1 104150 Back Plate Sub-Assy. X 35 1 965322 Gravity Dog Spring X * Image: State Sub-Assy. X X * Item B, Ctr. Cs. Assy. and Item C, or D, X Itever Arm Assy. must be ordered together. X X ** 1 900500 Mounting Screw Package X					
8 1 101590 Latch Bolt Sub-Assy. X 17 1 104150 Back Plate Sub-Assy. X 35 1 965322 Gravity Dog Spring X * Image: State Sub-Assy. X X * Item B, Ctr. Cs. Assy. and Item C, or D, X Itever Arm Assy. must be ordered together. X X ** 1 900500 Mounting Screw Package X					
8 1 101590 Latch Bolt Sub-Assy. X 17 1 104150 Back Plate Sub-Assy. X 35 1 965322 Gravity Dog Spring X * Image: State Sub-Assy. X X * Item B, Ctr. Cs. Assy. and Item C, or D, X Itever Arm Assy. must be ordered together. X X ** 1 900500 Mounting Screw Package X					
17 1 104150 Back Plate Sub-Assy. 35 1 965322 Gravity Dog Spring * 1 1 1 * 1 1 1 * 1 1 1 * 1 1 1 * 1 1 1 * 1 1 1 ** 1 1 1 ** 1 1 1 ** 1 1 1 ** 1 1 1 ** 1 1 1 ** 1 1 1 ** 1 1 1 *** 1 1 1 *** 1 1 1 *** 1 1 1 *** 1 1 1 *** 1 1 1 *** 1 1 1 *** 1 1 1 *** 1	6	1	106180	Spring Stop Assy.	
35 1 965322 Gravity Dog Spring 35 1 965322 Gravity Dog Spring * 1 1 1 * 1 1 1 * 1 1 1 * 1 1 1 ** 1 900500 Mounting Screw Package X	8	1	101590	Latch Bolt Sub-Assy.	х
* Item B, Ctr. Cs. Assy. and Item C, or D, * Lever Arm Assy. must be ordered together. They cannot be sold as separate items. ** 900500 Mounting Screw Package X	17	1	104150	Back Plate Sub-Assy.	
Lever Arm Assy. must be ordered together. They cannot be sold as separate items. ** 1 900500 Mounting Screw Package X	35	1	965322	Gravity Dog Spring	
Lever Arm Assy. must be ordered together. They cannot be sold as separate items. ** 1 900500 Mounting Screw Package X			i		
Lever Arm Assy. must be ordered together. They cannot be sold as separate items. ** 1 900500 Mounting Screw Package X					
They cannot be sold as separate items. ** 1 900500 Mounting Screw Package X	*			Item B, Ctr. Cs. Assy. and Item C, or D,	
** 1 900500 Mounting Screw Package X				Lever Arm Assy. must be ordered together.	
				They cannot be sold as separate items.	
*** 1 108467 Lever Arm Axle Package	**	1	900500	Mounting Screw Package	х
	***	1	108467	Lever Arm Axle Package	

X designates items that are finished.

Note: For ordering parts provide the part number, description, total quantity and finish required. See page 7 for items 1 thru 5, 7, 10, 11, 13, 14, 16, 19, 21 thru 24, 27 thru 30, 33 & 34.

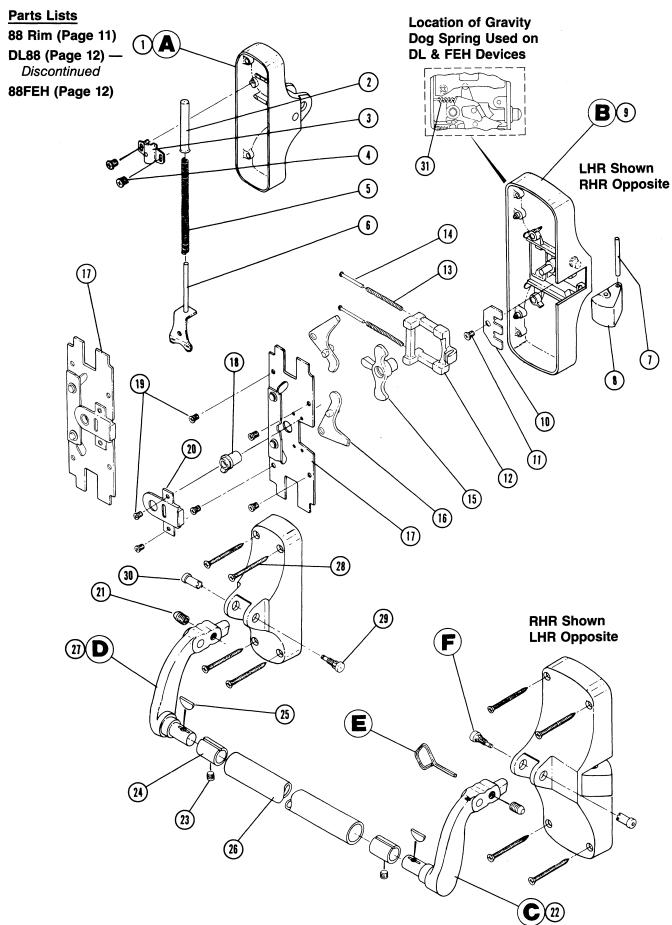
Parts List-88 Rim FEH Device-K/L Reference Illustration-Page 7

Item	Qty.	Part No.	Description	
Α	1	106174	End Case AssyBrz.	x
A	1	106175	End Case AssyAlum.	x
A	1	106176	End Case AssySt. Stl.	x
B*	1	104164	Center Case AssyRH	x
 B*	1	104165	Center Case AssyLH	x
C*	1	106118	Lever Arm AssyRH-Brz.	x
C*	1	106119	Lever Arm AssyRH-Alum.	x
C*	1	106125	Lever Arm AssyRH-St. Stl.	x
D*	1	106122	Lever Arm AssyLH-Brz.	x
D*	1	106123	Lever Arm AssyLH-Alum.	х
D*	1	106127	Lever Arm AssyLH-St. Stl.	x
Е	1	103868	Wedge Tite Key	
F	1	108467	Lever Arm Axle Package	
1	1	960912	End Case-Brz.	х
1	1	960913	End Case-Alum.	х
1	1	960914	End Case-St. Stl.	х
6	1	106180	Spring Stop Assy.	
8	1	101590	Latch Bolt Sub-Assy.	х
17	1	104153	Back Plate Assy.	х
32	1	969573	#10-24×11⁄2″ OPHMS	
35	1	965322	Gravity Dog Spring	
*			Item B, Ctr. Cs. Assy. and Item C, or D,	
			Lever Arm Assy. must be ordered together.	
			They cannot be sold as separate items.	
**		900557	Mounting Screw Package	
***		108467	Lever Arm Axle Package	

X designates items that are finished.

Note: For ordering parts provide the part number, description, total quantity and finish required. See page 7 for items 2 thru 5, 7, 10, 11, 13, 14, 16, 19, 21 thru 25, 27 thru 30, 32, 33 & 34.

88 Rim Devices (TP)



Parts List-88 Rim Device-TP

Reference Illustration-Page 10

ltem	Qty.	Part No.	Description	
A	1	101713	End Case AssyBrz.	x
А	1	101714	End Case AssyAlum.	x
А	1	101715	End Case AssySt. Stl.	X
в	1	101665	Center Case AssyBrz.	X
в	1	101666	Center Case AssyAlum.	X
В	1	101667	Center Case AssySt. Stl.	x
С	1	100744	Lever Arm AssyRH	X
С	1	100747	Lever Arm AssyRH	x
С	1	101486	Lever Arm AssyRH	x
D	1	100729	Lever Arm AssyLH	X
D	1	100746	Lever Arm AssyLH	X
D	1	101487	Lever Arm AssyLH	x
E	1	103868	Wedge Tite Key	
F	1	103865	Lever Arm Axle Pack	
1	1	960517	End Case-Brz.	x
1	1	960518	End Case-Alum.	X
1	1	960519	End Case-St. Stl.	X
2	1	951081	Spring Tube	
3	1	951910	Spring Tube Bracket	
4	2	963094	#8-32×⁵⁄16″ PPHMS–Thd. Form.	
5	1	953630	Spring	
6	1	107682	Spring Stop Sub-Assy.	
7	1	945501	Latch Bolt Axle	
8	1	100751	Latch Bolt Sub-Assy.	X
9	1	101653	Center Case Sub-AssyBrz.	X
9	1	101654	Center Case Sub-AssyAlum.	X
9	1	101655	Center Case Sub-AssySt. Stl.	X
10	1	960675	Latch Retainer Plate	
11	1	963098	#10-24×5⁄16″ PPHMS−Thd. Form.	
12	1	952280	Latch Tail	
13	2	966762	Latch Tail Spring	
14	2	963099	1⁄8″×11⁄4″ Lg. Rd. Hd. Rivet	
15	1	951960	Master Cam	
16	2	952070	Thumb Piece Lift	

Item	Qty.	Part No.	Description	
17	1	103883	Back Plate Assy.	
18	1	968503	TP Cylinder Cam	
19	6	963094	#8-32×5⁄16" Lg. PPHMS–Thd. Form.	
20	1	960856	Auxiliary Back Plate-Brz.	х
20	1	960857	Auxiliary Back Plate-Alum.	х
21	2	968485	Dog Screw	х
22	1	101444	Lever Arm & Adaptor AssyRH-Brz.	
22	1	101446	Lever Arm & Adaptor AssyRH-Alum.	х
22	1	101479	Lever Arm & Adaptor AssyRH-St. Stl.	х
23	2	963851	Wedge Tite Adaptor Screw (⁵⁄₁e″-18×⁵⁄₀″ Set Scr.)	
24	2	965676	Tube Attaching Ring	
25	2	956520	Attaching Ring Wedge	
26	1	060275	Cross Bar Tube-Std271/2" Lg.	
26	1	061275	Cross Bar Tube-Knurled-Std. $-27\frac{1}{2}$ " Lg.	
26	1	060295	Cross Bar Tube-Std291/2" Lg.	
26	1	061295	Cross Bar Tube-Knurled-291/2" Lg.	
26	1	060360	Cross Bar Tube-Std36" Lg.	
26	1	061360	Cross Bar Tube-Knurled-36" Lg.	
26	1	060420	Cross Bar Tube-Std42" Lg.	
26	1	061420	Cross Bar Tube-Knurled-42" Lg.	
26	1	060500	Cross Bar Tube-Custom- (Longer than 42")	
26	1	061500	Cross Bar Tube-Custom-Knurled- (Longer than 42")	
27	1	101445	Lever Arm & Adaptor AssyLH-Brz.	х
27	1	101447	Lever Arm & Adaptor AssyLH-Alum.	х
27	1	101480	Lever Arm & Adaptor AssyLH-St. Stl.	х
28*	8	965291	#10-12×10-24×2 OPHCS-Brz.	
28*	8	965292	#10-12×10-24×2 OPHCS-St. Stl.	
29**	2	969572	88 Axle-Male	
30**	2	969573	88 Axle-Female	
*	1	900500	Mounting Screw Package	х
**	1	103865	Lever Arm Axle Package	

Parts List-DL88 Rim Device-TP

Reference Illustration-Page 10

Item	Qty.	Part No.	Description	
A	1	106177	End Case AssyBrz.	X
Α	1	106178	End Case AssyAlum.	X
Α	1	106179	End Case AssySt. Stl.	X
B*	1	103278	Center Case AssyRH-Brz.	x
B*	1	103279	Center Case AssyRH-Alum.	X
В*	1	103280	Center Case AssyRH-St. Stl.	İx
В*	1	103281	Center Case AssyLH-Brz.	х
B*	1	103282	Center Case AssyLH-Alum.	х
В*	1	103283	Center Case AssyLH-St. Stl.	x
C*	1	106110	Lever Arm AssyRH-Brz.	x
C*	1	106111	Lever Arm AssyRH-Alum.	x
C*	1	106112	Lever Arm AssyRH-St. Stl.	x
D*	1	106113	Lever Arm AssyLH-Brz.	x
D*	1	106114	Lever Arm AssyLH-Alum.	x
D*	1	106115	Lever Arm AssyLH-St. Stl.	x
Е	1	103868	Wedge Tite Key	
F	1	108467	Lever Arm Axle Package	
6	1	106180	Spring Guide Stop Assy.	
8	1	101590	Latch Bolt Sub-Assy.	х
17	1	102557	Back Plate AssyBrz.	
31	1	965322	Gravity Dog Spring	
*			Item B, Ctr. Cs. Assy. and Item C, or D,	
			Lever Arm Assy. must be ordered together.	
			They cannot be sold as separate items.	
**		900500	Mounting Screw Package	х
***		108467	Lever Arm Axle Package	

Parts List-88 Rim FEH Device-TP

Reference Illustration-Page 10

ltem	Qty.	Part No.	Description	
A	1	106174	End Case AssyBrz.	x
Α	1	106175	End Case AssyAlum.	х
A	1	106176	End Case AssySt. Stl.	х
B*	1	101598	Center Case AssyRH	x
B*	1	101599	Center Case AssyLH	х
C*	1	106118	Lever Arm AssyRH-Brz.	х
C*	1	106119	Lever Arm AssyRH-Alum.	х
C*	1	106125	Lever Arm AssyRH-St. Stl.	х
D*	1	106122	Lever Arm AssyLH-Brz.	х
D*	1	106123	Lever Arm AssyLH-Alum.	х
D*	1	106127	Lever Arm AssyLH-St. Stl.	х
Е	1	103868	Wedge Tite Key	
F	1	108467	Lever Arm Axle Package	
1	1	960912	End Case-Brz.	х
1	1	960913	End Case-Alum.	х
1	1	960914	End Case-St. Stl.	х
6	1	106180	Spring Stop Assy.	
8	1	101590	Latch Bolt Sub-Assy.	х
17	1	102557	Back Plate Assy.	x
28	8	963002	#10-24×11/2" OPHMS	х
31	1	965322	Gravity Dog Spring	
*			Item B, Ctr. Cs. Assy. and Item C, or D,	
			Lever Arm Assy. must be ordered together.	
			They cannot be sold as separate items.	
**	1	900557	Mounting Screw Package	х
***	1	108467	Lever Arm Axle Package	

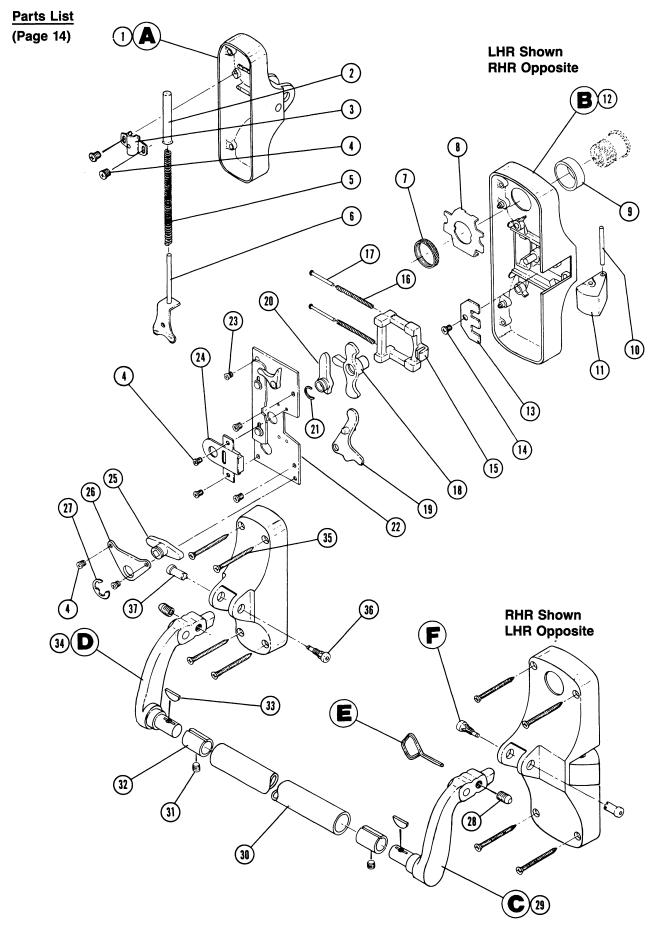
X designates items that are finished.

Note: For ordering parts provide the part number, description, total quantity and finish required. See page 11 for items 2 thru 5, 7, 10, 11, 13, 14, 16, 19, 23 thru 26, 29 & 30.

X designates items that are finished.

Note: For ordering parts provide the part number, description, total quantity and finish required. See page 11 for items 1 thru 5, 7, 10, 11, 13, 14, 16, 19, 21, 23 thru 26, 28, 29 & 30.

88 Rim Devices (K2) — Discontinued



Parts List-88 Rim Device-K2

Reference Illustration-Page 13

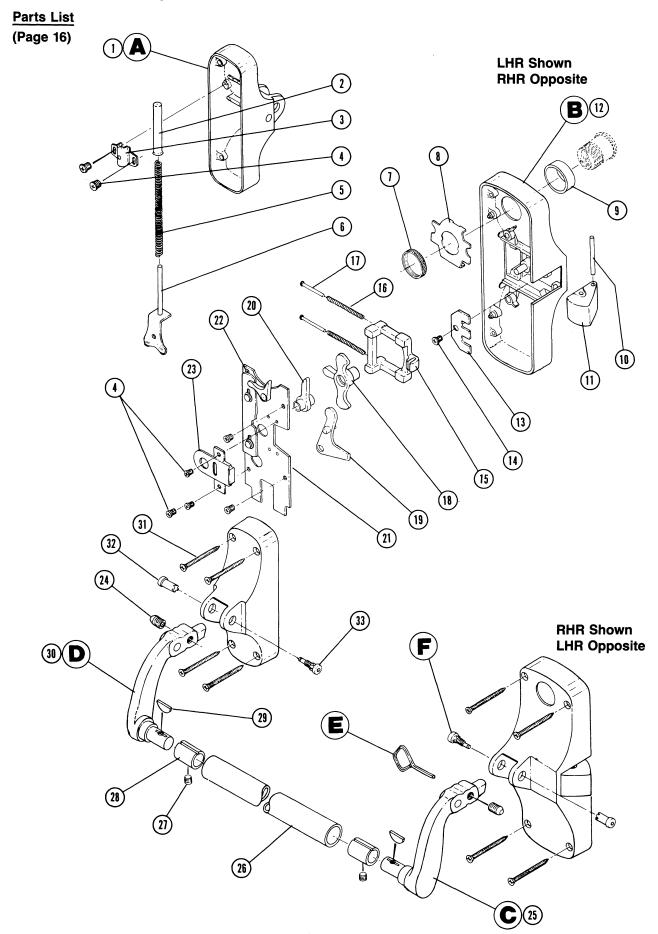
A 1 101714 End Case AssyAlum. X A 1 101715 End Case AssySt. Stl. X B 1 104180 Center Case AssyRH-Brz. X B 1 104181 Center Case AssyRH-Alum. X B 1 104182 Center Case AssyRH-Alum. X B 1 104183 Center Case AssyLH-Brz. X B 1 104183 Center Case AssyLH-Brz. X B 1 104184 Center Case AssyLH-Alum. X C 1 100744 Lever Arm AssyRH-Brz. X C 1 100747 Lever Arm AssyRH-St. Stl. X D 1 100729 Lever Arm AssyLH-Brz. X D 1 100729 Lever Arm AssyLH-St. Stl. X E 1 103868 Wedge Tite Key F F 1 103865 Lever Arm Axle Pack X 1 1 9605	Item	Qty.	Part No.	Description	
A 1 101715 End Case AssySt. Stl. X B 1 104180 Center Case AssyRH-Brz. X B 1 104181 Center Case AssyRH-Alum. X B 1 104182 Center Case AssyRH-Alum. X B 1 104183 Center Case AssyLH-Brz. X B 1 104184 Center Case AssyLH-Alum. X B 1 104185 Center Case AssyLH-Alum. X C 1 100744 Lever Arm AssyRH-Brz. X C 1 100747 Lever Arm AssyRH-St. Stl. X D 1 100746 Lever Arm AssyRH-St. Stl. X D 1 100746 Lever Arm AssyLH-Brz. X D 1 101487 Lever Arm AssyLH-St. Stl. X E 1 103868 Wedge Tite Key F 1 103865 Lever Arm AssLH-St. Stl. X I 1 960517 End Case-Alum. X X 1 1 960518 End Case-Alum. <td>Α</td> <td>1</td> <td>101713</td> <td>End Case AssyBrz.</td> <td>X</td>	Α	1	101713	End Case AssyBrz.	X
B 1 104180 Center Case AssyRH-Brz. X B 1 104181 Center Case AssyRH-Alum. X B 1 104182 Center Case AssyRH-Alum. X B 1 104183 Center Case AssyRH-St. Stl. X B 1 104183 Center Case AssyLH-Brz. X B 1 104185 Center Case AssyLH-Alum. X C 1 100744 Lever Arm AssyRH-Brz. X C 1 100747 Lever Arm AssyRH-St. Stl. X D 1 100746 Lever Arm AssyLH-Brz. X D 1 100746 Lever Arm AssyLH-St. Stl. X D 1 101487 Lever Arm AssyLH-St. Stl. X E 1 103865 Lever Arm AssyLH-St. Stl. X D 1 10486 Wedge Tite Key F 1 103865 Lever Arm AssyLH-St. Stl. X 1 1 960518	Α	1	101714	End Case AssyAlum.	X
B 1 104181 Center Case AssyRH-Alum. X B 1 104182 Center Case AssyRH-St. Stl. X B 1 104183 Center Case AssyLH-Brz. X B 1 104184 Center Case AssyLH-Brz. X B 1 104185 Center Case AssyLH-Alum. X C 1 100744 Lever Arm AssyRH-Brz. X C 1 100747 Lever Arm AssyRH-Alum. X D 1 100746 Lever Arm AssyLH-Brz. X D 1 100746 Lever Arm AssyLH-Brz. X D 1 101487 Lever Arm AssyLH-St. Stl. X D 1 101487 Lever Arm AssyLH-St. Stl. X E 1 103868 Wedge Tite Key F 1 103865 Lever Arm Axie Pack X 1 1 960517 End Case-Alum. X X X 1 1 960518<	Α	1	101715	End Case AssySt. Stl.	X
B 1 104182 Center Case AssyRH-St. Stl. X B 1 104183 Center Case AssyLH-Brz. X B 1 104184 Center Case AssyLH-Brz. X B 1 104185 Center Case AssyLH-Alum. X B 1 104185 Center Case AssyLH-Alum. X C 1 100744 Lever Arm AssyRH-Brz. X C 1 100747 Lever Arm AssyRH-St. Stl. X D 1 100746 Lever Arm AssyLH-Brz. X D 1 100746 Lever Arm AssyLH-Brz. X D 1 101487 Lever Arm AssyLH-St. Stl. X E 1 103868 Wedge Tite Key F F 1 103865 Lever Arm Axle Pack X 1 1 960517 End Case-St. Stl. X 2 1 951081 Spring Tube X 3 1 9511910	В	1	104180	Center Case AssyRH-Brz.	X
B 1 104183 Center Case AssyLH-Brz. X B 1 104184 Center Case AssyLH-Alum. X B 1 104185 Center Case AssyLH-Alum. X C 1 100744 Lever Arm AssyRH-Brz. X C 1 100747 Lever Arm AssyRH-Brz. X C 1 100747 Lever Arm AssyRH-St. Stl. X D 1 100729 Lever Arm AssyLH-Alum. X D 1 100729 Lever Arm AssyLH-Brz. X D 1 100746 Lever Arm AssyLH-St. Stl. X D 1 101487 Lever Arm AssyLH-St. Stl. X E 1 103868 Wedge Tite Key F F 1 103865 Lever Arm Axle Pack X 1 1 960519 End Case-St. Stl. X 2 1 951910 Spring Tube Bracket X 3 1 951910	В	1	104181	Center Case AssyRH-Alum.	X
B 1 104184 Center Case AssyLH-Alum. X B 1 104185 Center Case AssyLH-Alum. X C 1 100744 Lever Arm AssyRH-Brz. X C 1 100747 Lever Arm AssyRH-Brz. X C 1 100747 Lever Arm AssyRH-St. Stl. X D 1 100729 Lever Arm AssyLH-St. Stl. X D 1 100746 Lever Arm AssyLH-St. Stl. X D 1 100746 Lever Arm AssyLH-St. Stl. X D 1 101487 Lever Arm AssyLH-St. Stl. X D 1 101487 Lever Arm AssyLH-St. Stl. X E 1 103865 Lever Arm AssyLH-St. Stl. X E 1 103865 Lever Arm Asle Pack X I 1 960517 End Case-St. Stl. X 1 1 960518 End Case-St. Stl. X 2 1	В	1	104182	Center Case AssyRH-St. Stl.	X
B 1 104185 Center Case AssyLH-St. Stl. X C 1 100744 Lever Arm AssyRH-Brz. X C 1 100747 Lever Arm AssyRH-Alum. X C 1 100747 Lever Arm AssyRH-Alum. X C 1 101486 Lever Arm AssyRH-St. Stl. X D 1 100729 Lever Arm AssyLH-Brz. X D 1 100746 Lever Arm AssyLH-St. Stl. X D 1 101487 Lever Arm AssyLH-St. Stl. X D 1 101487 Lever Arm AssyLH-St. Stl. X E 1 103865 Lever Arm AssyLH-St. Stl. X E 1 103865 Lever Arm AssyLH-St. Stl. X I 1 960517 End Case-Alum. X 1 1 960518 End Case-St. Stl. X 2 1 951081 Spring Tube Spring Tube 3 1	В	1	104183	Center Case AssyLH-Brz.	X
C 1 100744 Lever Arm AssyRH-Brz. X C 1 100747 Lever Arm AssyRH-Alum. X C 1 101486 Lever Arm AssyRH-Alum. X D 1 100729 Lever Arm AssyRH-St. Stl. X D 1 100746 Lever Arm AssyLH-Brz. X D 1 101487 Lever Arm AssyLH-Alum. X D 1 101487 Lever Arm AssyLH-St. Stl. X E 1 103868 Wedge Tite Key X F 1 103865 Lever Arm Axle Pack X 1 1 960517 End Case-Alum. X 1 1 960519 End Case-St. Stl. X 2 1 951081 Spring Tube X 3 1 951910 Spring Tube Bracket X 4 8 963094 #8-32 \times 5/16" PPHMS-Thd. Form. X 5 1 953630 Spring G 1 6 1 107682 Spring Stop Sub-A	В	1	104184	Center Case AssyLH-Alum.	X
C 1 100747 Lever Arm AssyRH-Alum. X C 1 101486 Lever Arm AssyRH-St. Stl. X D 1 100729 Lever Arm AssyLH-Brz. X D 1 100746 Lever Arm AssyLH-Alum. X D 1 101487 Lever Arm AssyLH-Alum. X D 1 101487 Lever Arm AssyLH-St. Stl. X E 1 103865 Lever Arm Axle Pack X E 1 103865 Lever Arm Axle Pack X 1 1 960517 End Case-Brz. X 1 1 960518 End Case-Alum. X 1 1 960519 End Case-St. Stl. X 2 1 951081 Spring Tube X 3 1 951910 Spring Tube Bracket X 4 8 963094 #8-32 \times $\%_{16}$ " PPHMS-Thd. Form. 5 5 1 953630 Spring X 6 1 107682 Spring Stop Sub-Assy. <t< td=""><td>В</td><td>1</td><td>104185</td><td>Center Case AssyLH-St. Stl.</td><td>X</td></t<>	В	1	104185	Center Case AssyLH-St. Stl.	X
C 1 101486 Lever Arm AssyRH-St. Stl. X D 1 100729 Lever Arm AssyLH-Brz. X D 1 100746 Lever Arm AssyLH-Alum. X D 1 101487 Lever Arm AssyLH-Alum. X D 1 101487 Lever Arm AssyLH-St. Stl. X E 1 103865 Lever Arm Axle Pack X E 1 103865 Lever Arm Axle Pack X 1 1 960517 End Case-Brz. X 1 1 960518 End Case-St. Stl. X 2 1 951081 Spring Tube X 3 1 951910 Spring Tube Bracket X 4 8 963094 #8-32 × $\frac{5}{16}$ " PPHMS-Thd. Form. 5 5 1 953630 Spring Spring Spring 6 1 107682 Spring Stop Sub-Assy. Y 7 1 959010 Double Cylinder Lock Nut Sping Sping 8 1 <t< td=""><td>С</td><td>1</td><td>100744</td><td>Lever Arm AssyRH-Brz.</td><td>X</td></t<>	С	1	100744	Lever Arm AssyRH-Brz.	X
D 1 100729 Lever Arm AssyLH-Brz. X D 1 100746 Lever Arm AssyLH-Alum. X D 1 101487 Lever Arm AssyLH-Alum. X D 1 101487 Lever Arm AssyLH-St. Stl. X E 1 103865 Lever Arm Axle Pack X E 1 103865 Lever Arm Axle Pack X 1 1 960517 End Case-Brz. X 1 1 960518 End Case-Alum. X 1 1 960519 End Case-St. Stl. X 2 1 951081 Spring Tube X 3 1 951910 Spring Tube Bracket X 4 8 963094 #8-32 \times 5/16" PPHMS-Thd. Form. 5 5 1 953630 Spring Spring Col 1 4 8 963094 #8-32 \times 5/16" PPHMS-Thd. Form. 5 5 1 953630 Spring Spring Spring Spring Spring<	С	1	100747	Lever Arm AssyRH-Alum.	X
D 1 100746 Lever Arm AssyLH-Alum. X D 1 101487 Lever Arm AssyLH-St. Stl. X E 1 103868 Wedge Tite Key X F 1 103865 Lever Arm Axle Pack X 1 1 960517 End Case-Brz. X 1 1 960518 End Case-Alum. X 1 1 960519 End Case-St. Stl. X 2 1 951081 Spring Tube X 3 1 951910 Spring Tube Bracket X 4 8 963094 #8-32 \times 5/16" PPHMS-Thd. Form. S 5 1 953630 Spring G 1 107682 Spring Stop Sub-Assy. Y 7 1 959010 Double Cylinder Lock Nut X X X 1 1 107682 Spring Stop Sub-Assy. Y 1 959010 Double Cylinder Lock Nut X 1 1 10751 Latch Bolt Axle X X 1 1 100751 Latch Bo	С	1	101486	Lever Arm AssyRH-St. Stl.	X
D 1 101487 Lever Arm AssyLH-St. Stl. X E 1 103868 Wedge Tite Key 7 F 1 103865 Lever Arm Axle Pack 7 1 1 960517 End Case-Brz. X 1 1 960518 End Case-Alum. X 1 1 960519 End Case-Alum. X 1 1 960519 End Case-St. Stl. X 2 1 951081 Spring Tube 7 3 1 951910 Spring Tube Bracket 7 4 8 963094 #8-32 $\times \frac{5}{16}$ " PPHMS-Thd. Form. 7 5 1 953630 Spring 6 1 107682 Spring Stop Sub-Assy. 7 1 959010 Double Cylinder Lock Nut 7 8 1 966198 Cylinder Locator 9 1 95220 Cylinder Spacer 7 1 1010751 Latch Bolt Sub-AssyLH-Brz. X 12 1 101660 Center Case Sub-AssyLH-Brz. X <t< td=""><td>D</td><td>1</td><td>100729</td><td>Lever Arm AssyLH-Brz.</td><td>X</td></t<>	D	1	100729	Lever Arm AssyLH-Brz.	X
E 1 103868 Wedge Tite Key F 1 103865 Lever Arm Axle Pack I 1 103865 Lever Arm Axle Pack I 1 960517 End Case-Brz. X I 1 960518 End Case-Alum. X I 1 960519 End Case-St. Stl. X 2 1 951081 Spring Tube X 3 1 951910 Spring Tube Bracket X 4 8 963094 #8-32 $\times 5/16''$ PPHMS-Thd. Form. S 5 1 953630 Spring Spring S 6 1 107682 Spring Stop Sub-Assy. S 7 1 959010 Double Cylinder Lock Nut S 8 1 966198 Cylinder Spacer S 10 1 945501 Latch Bolt Sub-Assy. X 12 1 101659 Center Case Sub-AssyLH-Brz. X 12 1 101660 Center Case Sub-AssyLH-St. Stl. X 12 <td>D</td> <td>1</td> <td>100746</td> <td>Lever Arm AssyLH-Alum.</td> <td>X</td>	D	1	100746	Lever Arm AssyLH-Alum.	X
F 1 103865 Lever Arm Axle Pack 1 1 960517 End Case-Brz. X 1 1 960518 End Case-Alum. X 1 1 960519 End Case-Alum. X 1 1 960519 End Case-St. Stl. X 2 1 951081 Spring Tube X 2 1 951081 Spring Tube Bracket X 4 8 963094 #8-32 × $\frac{5}{16''}$ PPHMS-Thd. Form. 5 5 1 953630 Spring 6 6 1 107682 Spring Stop Sub-Assy. 7 7 1 959010 Double Cylinder Lock Nut 8 8 1 966198 Cylinder Locator 9 9 1 952220 Cylinder Spacer 10 10 1 945501 Latch Bolt Sub-Assy. X 12 1 101659 Center Case Sub-AssyLH-Brz. X 12 1 101660 Center Case Sub-AssyLH-St. Stl. X	D	1	101487	Lever Arm AssyLH-St. Stl.	X
1 1 960517 End Case-Brz. X 1 1 960518 End Case-Alum. X 1 1 960519 End Case-Alum. X 2 1 951081 Spring Tube X 2 1 951081 Spring Tube X 2 1 951081 Spring Tube Bracket X 4 8 963094 #8-32 × $5/16''$ PPHMS-Thd. Form. X 5 1 953630 Spring K 6 1 107682 Spring Stop Sub-Assy. X 7 1 959010 Double Cylinder Lock Nut X 8 1 966198 Cylinder Spacer X 10 1 945501 Latch Bolt Axle X 11 1 100751 Latch Bolt Sub-AssyLH-Brz. X 12 1 101660 Center Case Sub-AssyLH-St. X 12 1 101661 Center Case Sub-AssyLH-St. X	Е	1	103868	Wedge Tite Key	
1 1 960518 End Case-Alum. X 1 1 960519 End Case-St. Stl. X 2 1 951081 Spring Tube X 3 1 951081 Spring Tube Bracket X 4 8 963094 #8-32 \times 5/16" PPHMS-Thd. Form. 5 1 953630 Spring X 6 1 107682 Spring Stop Sub-Assy. X 7 1 959010 Double Cylinder Lock Nut X 8 1 966198 Cylinder Locator X 9 1 952220 Cylinder Spacer X 10 1 945501 Latch Bolt Sub-Assy. X 12 1 101659 Center Case Sub-AssyLH-Brz. X 12 1 101660 Center Case Sub-AssyLH-Alum. X 12 1 101661 Center Case Sub-AssyLH-St. Stl. X 12 1 101656 Center Case Sub-AssyRH-Brz. X 12 1 101657 Center Case Sub-As	F	1	103865	Lever Arm Axle Pack	
1 1 960518 End Case-Alum. X 1 1 960519 End Case-St. Stl. X 2 1 951081 Spring Tube X 3 1 951081 Spring Tube Bracket X 4 8 963094 #8-32 \times 5/16" PPHMS-Thd. Form. 5 1 953630 Spring X 6 1 107682 Spring Stop Sub-Assy. X 7 1 959010 Double Cylinder Lock Nut X 8 1 966198 Cylinder Locator X 9 1 952220 Cylinder Spacer X 10 1 945501 Latch Bolt Sub-Assy. X 12 1 101659 Center Case Sub-AssyLH-Brz. X 12 1 101660 Center Case Sub-AssyLH-Alum. X 12 1 101661 Center Case Sub-AssyLH-St. Stl. X 12 1 101656 Center Case Sub-AssyRH-Brz. X 12 1 101657 Center Case Sub-As					
1 1 960519 End Case-St. Stl. X 2 1 951081 Spring Tube 1 3 1 951910 Spring Tube Bracket 1 4 8 963094 #8-32 \times 5/16" PPHMS-Thd. Form. 5 5 1 953630 Spring 1 6 1 107682 Spring Stop Sub-Assy. 1 7 1 959010 Double Cylinder Lock Nut 1 8 1 966198 Cylinder Locator 1 9 1 952220 Cylinder Spacer 1 10 1 945501 Latch Bolt Sub-Assy. X 12 1 101659 Center Case Sub-AssyLH-Brz. X 12 1 101660 Center Case Sub-AssyLH-Alum. X 12 1 101661 Center Case Sub-AssyLH-St. Stl. X 12 1 101656 Center Case Sub-AssyRH-Brz. X 12 1 101657 Center Case Sub-AssyRH-St. Stl. X 12 1 101658	1	1	960517	End Case-Brz.	X
2 1 951081 Spring Tube 3 1 951910 Spring Tube Bracket 4 8 963094 #8-32 $\times \frac{5}{16}$ " PPHMS-Thd. Form. 5 1 953630 Spring 6 1 107682 Spring Stop Sub-Assy. 7 1 959010 Double Cylinder Lock Nut 8 1 966198 Cylinder Locator 9 1 952220 Cylinder Spacer 10 1 945501 Latch Bolt Axle 11 1 100751 Latch Bolt Sub-Assy. X 12 1 101659 Center Case Sub-AssyLH-Brz. X 12 1 101660 Center Case Sub-AssyLH-Alum. X 12 1 101661 Center Case Sub-AssyLH-St. Stl. X 12 1 101656 Center Case Sub-AssyRH-Brz. X 12 1 101657 Center Case Sub-AssyRH-St. Stl. X 12 1 101658 Center Case Sub-AssyRH-St. Stl. X 12 1 101658 Cent	1	1	960518	End Case-Alum.	X
3 1 951910 Spring Tube Bracket 4 8 963094 #8-32 \times 5/16" PPHMS-Thd. Form. 5 1 953630 Spring 6 1 107682 Spring Stop Sub-Assy. 7 1 959010 Double Cylinder Lock Nut 8 1 966198 Cylinder Locator 9 1 952220 Cylinder Spacer 10 1 945501 Latch Bolt Axle 11 1 100751 Latch Bolt Sub-Assy. X 12 1 101659 Center Case Sub-AssyLH-Brz. X 12 1 101661 Center Case Sub-AssyLH-Alum. X 12 1 101661 Center Case Sub-AssyLH-St. Stl. X 12 1 101656 Center Case Sub-AssyRH-Brz. X 12 1 101657 Center Case Sub-AssyRH-St. Stl. X 12 1 101658 Center Case Sub-AssyRH-St. Stl. X 12 1 101658 Center Case Sub-AssyRH-St. Stl. X 13 1	1	1	960519	End Case-St. Stl.	X
4 8 963094 #8-32 $\times 5/16''$ PPHMS-Thd. Form. 5 1 953630 Spring 6 1 107682 Spring Stop Sub-Assy. 7 1 959010 Double Cylinder Lock Nut 8 1 966198 Cylinder Locator 9 1 952220 Cylinder Spacer 10 1 945501 Latch Bolt Axle 11 1 100751 Latch Bolt Sub-Assy. X 12 1 101659 Center Case Sub-AssyLH-Brz. X 12 1 101660 Center Case Sub-AssyLH-Alum. X 12 1 101661 Center Case Sub-AssyLH-St. Stl. X 12 1 101656 Center Case Sub-AssyRH-Brz. X 12 1 101657 Center Case Sub-AssyRH-Brz. X 12 1 101658 Center Case Sub-AssyRH-St. Stl. X 12 1 101658 Center Case Sub-AssyRH-St. Stl. X 12 1 101658 Center Case Sub-AssyRH-St. Stl. X	2	1	951081	Spring Tube	
5 1 953630 Spring 6 1 107682 Spring Stop Sub-Assy. 7 1 959010 Double Cylinder Lock Nut 8 1 966198 Cylinder Locator 9 1 952220 Cylinder Spacer 10 1 945501 Latch Bolt Axle 11 1 100751 Latch Bolt Sub-Assy. X 12 1 101659 Center Case Sub-AssyLH-Brz. X 12 1 101660 Center Case Sub-AssyLH-Alum. X 12 1 101661 Center Case Sub-AssyLH-St. Stl. X 12 1 101656 Center Case Sub-AssyRH-Brz. X 12 1 101657 Center Case Sub-AssyRH-Brz. X 12 1 101658 Center Case Sub-AssyRH-St. Stl. X 12 1 101658 Center Case Sub-AssyRH-St. Stl. X 13 1 960675 Latch Retainer Plate X 14 1 963098 #10-24 × \$/16" Lg. PPHMS-Thd. Form. 15 <td>3</td> <td>1</td> <td>951910</td> <td>Spring Tube Bracket</td> <td></td>	3	1	951910	Spring Tube Bracket	
6 1 107682 Spring Stop Sub-Assy. 7 1 959010 Double Cylinder Lock Nut 8 1 966198 Cylinder Locator 9 1 952220 Cylinder Spacer 10 1 945501 Latch Bolt Axle 11 1 100751 Latch Bolt Sub-Assy. X 12 1 101659 Center Case Sub-AssyLH-Brz. X 12 1 101660 Center Case Sub-AssyLH-Alum. X 12 1 101661 Center Case Sub-AssyLH-St. Stl. X 12 1 101656 Center Case Sub-AssyRH-Brz. X 12 1 101657 Center Case Sub-AssyRH-Brz. X 12 1 101657 Center Case Sub-AssyRH-Alum. X 12 1 101658 Center Case Sub-AssyRH-St. Stl. X 13 1 960675 Latch Retainer Plate X 14 1 963098 #10-24 $\times 5/16''$ Lg. PPHMS-Thd. Form. X 15 1 952280 Latch Tail X </td <td>4</td> <td>8</td> <td>963094</td> <td>#8-32×5⁄16″ PPHMS−Thd. Form.</td> <td></td>	4	8	963094	#8-32×5⁄16″ PPHMS−Thd. Form.	
7 1 959010 Double Cylinder Lock Nut 8 1 966198 Cylinder Locator 9 1 952220 Cylinder Spacer 10 1 945501 Latch Bolt Axle 11 1 100751 Latch Bolt Sub-Assy. X 12 1 101659 Center Case Sub-AssyLH-Brz. X 12 1 101660 Center Case Sub-AssyLH-Alum. X 12 1 101661 Center Case Sub-AssyLH-St. Stl. X 12 1 101656 Center Case Sub-AssyLH-St. Stl. X 12 1 101657 Center Case Sub-AssyRH-Brz. X 12 1 101657 Center Case Sub-AssyRH-Brz. X 12 1 101658 Center Case Sub-AssyRH-St. Stl. X 12 1 101658 Center Case Sub-AssyRH-St. Stl. X 13 1 960675 Latch Retainer Plate 14 14 1 963098 #10-24 $\times 5/16''$ Lg. PPHMS-Thd. Form. 15 1 952280 Latch Tail </td <td>5</td> <td>1</td> <td>953630</td> <td>Spring</td> <td></td>	5	1	953630	Spring	
8 1 966198 Cylinder Locator 9 1 952220 Cylinder Spacer 10 1 945501 Latch Bolt Axle 11 1 100751 Latch Bolt Sub-Assy. X 12 1 101659 Center Case Sub-AssyLH-Brz. X 12 1 101660 Center Case Sub-AssyLH-Alum. X 12 1 101661 Center Case Sub-AssyLH-Alum. X 12 1 101661 Center Case Sub-AssyLH-St. Stl. X 12 1 101656 Center Case Sub-AssyRH-St. Stl. X 12 1 101657 Center Case Sub-AssyRH-Brz. X 12 1 101658 Center Case Sub-AssyRH-St. Stl. X 12 1 101658 Center Case Sub-AssyRH-St. Stl. X 13 1 960675 Latch Retainer Plate X 14 1 963098 #10-24 $\times \frac{5}{16}''$ Lg. PPHMS-Thd. Form. X 15 1 952280 Latch Tail X	6	1	107682	Spring Stop Sub-Assy.	
9 1 952220 Cylinder Spacer 10 1 945501 Latch Bolt Axle 11 1 100751 Latch Bolt Sub-Assy. X 12 1 101659 Center Case Sub-AssyLH-Brz. X 12 1 101660 Center Case Sub-AssyLH-Brz. X 12 1 101661 Center Case Sub-AssyLH-Alum. X 12 1 101661 Center Case Sub-AssyLH-St. Stl. X 12 1 101656 Center Case Sub-AssyLH-St. Stl. X 12 1 101657 Center Case Sub-AssyRH-Brz. X 12 1 101657 Center Case Sub-AssyRH-Alum. X 12 1 101658 Center Case Sub-AssyRH-St. Stl. X 13 1 960675 Latch Retainer Plate X 14 1 963098 #10-24 × 5/16" Lg. PPHMS-Thd. Form. 15 1 952280 Latch Tail X	7	1	959010	Double Cylinder Lock Nut	
10 1 945501 Latch Bolt Axle 11 1 100751 Latch Bolt Sub-Assy. X 12 1 101659 Center Case Sub-AssyLH-Brz. X 12 1 101659 Center Case Sub-AssyLH-Brz. X 12 1 101660 Center Case Sub-AssyLH-Alum. X 12 1 101661 Center Case Sub-AssyLH-St. Stl. X 12 1 101656 Center Case Sub-AssyRH-Brz. X 12 1 101657 Center Case Sub-AssyRH-Brz. X 12 1 101657 Center Case Sub-AssyRH-Alum. X 12 1 101658 Center Case Sub-AssyRH-Alum. X 12 1 101658 Center Case Sub-AssyRH-St. Stl. X 13 1 960675 Latch Retainer Plate X 14 1 963098 #10-24 × 5/16" Lg. PPHMS-Thd. Form. X 15 1 952280 Latch Tail X	8	1	966198	Cylinder Locator	Γ
11 1 100751 Latch Bolt Sub-Assy. X 12 1 101659 Center Case Sub-AssyLH-Brz. X 12 1 101660 Center Case Sub-AssyLH-Brz. X 12 1 101661 Center Case Sub-AssyLH-Alum. X 12 1 101661 Center Case Sub-AssyLH-St. Stl. X 12 1 101656 Center Case Sub-AssyRH-Brz. X 12 1 101657 Center Case Sub-AssyRH-Brz. X 12 1 101657 Center Case Sub-AssyRH-Alum. X 12 1 101658 Center Case Sub-AssyRH-Alum. X 12 1 101658 Center Case Sub-AssyRH-St. Stl. X 13 1 960675 Latch Retainer Plate 14 14 1 963098 #10-24 $\times \frac{5}{16}$ " Lg. PPHMS-Thd. Form. 15 15 1 952280 Latch Tail 14 14	9	1	952220	Cylinder Spacer	Γ
12 1 101659 Center Case Sub-AssyLH-Brz. X 12 1 101660 Center Case Sub-AssyLH-Alum. X 12 1 101661 Center Case Sub-AssyLH-Alum. X 12 1 101661 Center Case Sub-AssyLH-St. Stl. X 12 1 101656 Center Case Sub-AssyLH-St. Stl. X 12 1 101657 Center Case Sub-AssyRH-Brz. X 12 1 101657 Center Case Sub-AssyRH-Alum. X 12 1 101658 Center Case Sub-AssyRH-Alum. X 12 1 101658 Center Case Sub-AssyRH-St. Stl. X 13 1 960675 Latch Retainer Plate 14 14 1 963098 #10-24 × 5/16" Lg. PPHMS-Thd. Form. 15 1 952280 Latch Tail 14	10	1	945501	Latch Bolt Axle	
12 1 101660 Center Case Sub-AssyLH-Alum. X 12 1 101661 Center Case Sub-AssyLH-St. Stl. X 12 1 101656 Center Case Sub-AssyLH-St. Stl. X 12 1 101656 Center Case Sub-AssyRH-Brz. X 12 1 101657 Center Case Sub-AssyRH-Alum. X 12 1 101658 Center Case Sub-AssyRH-Alum. X 12 1 101658 Center Case Sub-AssyRH-St. Stl. X 13 1 960675 Latch Retainer Plate X 14 1 963098 #10-24 × 5/16" Lg. PPHMS-Thd. Form. 15 1 952280 Latch Tail	11	1	100751	Latch Bolt Sub-Assy.	x
12 1 101661 Center Case Sub-AssyLH-St. Stl. X 12 1 101656 Center Case Sub-AssyRH-Brz. X 12 1 101657 Center Case Sub-AssyRH-Brz. X 12 1 101657 Center Case Sub-AssyRH-Alum. X 12 1 101658 Center Case Sub-AssyRH-Alum. X 12 1 101658 Center Case Sub-AssyRH-St. Stl. X 13 1 960675 Latch Retainer Plate X 14 1 963098 #10-24 × 5/16" Lg. PPHMS-Thd. Form. 15 1 952280 Latch Tail	12	1	101659	Center Case Sub-AssyLH-Brz.	X
12 1 101656 Center Case Sub-AssyRH-Brz. X 12 1 101657 Center Case Sub-AssyRH-Alum. X 12 1 101658 Center Case Sub-AssyRH-Alum. X 12 1 101658 Center Case Sub-AssyRH-St. Stl. X 13 1 960675 Latch Retainer Plate 14 1 963098 #10-24 × 5/16" Lg. PPHMS-Thd. Form. 15 1 952280 Latch Tail	12	1	101660	Center Case Sub-AssyLH-Alum.	X
12 1 101657 Center Case Sub-AssyRH-Alum. X 12 1 101658 Center Case Sub-AssyRH-Alum. X 13 1 960675 Latch Retainer Plate X 14 1 963098 #10-24×5⁄16″ Lg. PPHMS-Thd. Form. 15 1 952280 Latch Tail	12	1	101661	Center Case Sub-AssyLH-St. Stl.	X
12 1 101658 Center Case Sub-AssyRH-St. Stl. X 13 1 960675 Latch Retainer Plate X 14 1 963098 #10-24×5/16" Lg. PPHMS-Thd. Form. X 15 1 952280 Latch Tail X	12	1	101656	Center Case Sub-AssyRH-Brz.	X
13 1 960675 Latch Retainer Plate 14 1 963098 #10-24×5⁄16″ Lg. PPHMS-Thd. Form. 15 1 952280 Latch Tail	12	1	101657	Center Case Sub-AssyRH-Alum.	X
14 1 963098 #10-24×5⁄16″ Lg. PPHMS−Thd. Form. 15 1 952280 Latch Tail	12	1	101658	Center Case Sub-AssyRH-St. Stl.	X
15 1 952280 Latch Tail	13	1	960675	Latch Retainer Plate	
	14	1	963098	#10-24×5/16" Lg. PPHMS-Thd. Form.	
16 2 966762 Latch Tail Spring	15	1	952280	Latch Tail	Γ
	16	2			Γ
17 2 963099 1/s"×11/4" Rd. Hd. Rivet	17	2			

Item	Qty.	Part No.	Description	
18	1	951960	Master Cam	
19	1	965420	Knob Cam Lift	
20	1	965512	Cylinder Cam Casting LH	
20	1	965511	Cylinder Cam Casting RH	\vdash
21	1	963683	Retaining Ring-Truarc #5103-56	
22		104179	Back Plate AssyLH-Brz.	x
22	1	104178	Back Plate AssyRH-Brz.	x
23	1	963096	#8-32 × 3%" FPHMS-Thd. Form.	Ê
24*	1	965503	Auxiliary Back Plate-Brz.	x
25	1	951950	Knob Cam	Ê
26	1	965418	Knob Cam Bracket	
27	1	963103	Snap Ring-Truarc #5133-62	
28	1	968485	Dog Screw	
29	1	101444	Lever Arm & Adaptor AssyRH-Brz.	x
29	1	101446	Lever Arm & Adaptor AssyRH-Alum.	x
29	1	101479	Lever Arm & Adaptor AssyRH-St. Stl.	x
30	1	060275	Cross Bar Tube-Std271/2" Lg.	Ĥ
30	1	061275	Cross Bar Tube-Knurled-Std271/2" Lg.	
30	1	060295	Cross Bar Tube-Std291/2" Lg.	
30	1	061295	Cross Bar Tube-Knurled-291/2" Lg.	
30	1	060360	Cross Bar Tube-Std36" Lg.	
30	1	061360	Cross Bar Tube-Knurled-36" Lg.	
30	1	060420	Cross Bar Tube-Std42" Lg.	\vdash
30	1	061420	Cross Bar Tube-Knurled-42" Lg.	
30	1	060500	Cross Bar Tube-Custom-	
30		000500	(Longer than 42")	
30	1	061500	Cross Bar Tube-Knurled- (Longer than 42")	
31	2	963851	Wedge Tite Adaptor Screw (⁵ ⁄ ₁₆ "-18×5⁄ ₈ " Set Scr.)	
32	2	965676	Tube Attaching Ring	
33	2	956520	Attaching Ring Wedge	
34	1	101445	Lever Arm & Adaptor AssyLH-Brz.	Х
34	1	101447	Lever Arm & Adaptor AssyLH-Alum.	Х
34	1	101480	Lever Arm & Adaptor AssyLH-St. Stl.	Х
35**	8	965291	#10-12×10-24×2 OPHCS-Brz.	
35**	8	965292	#10-12×10-24×2 OPHCS-St. Stl.	
36***	2	969572	88 Axle-Male	
37***	2	969573	88 Axle-Female	
*			Items #23 and #4 are included in Back Plate Assy. Item #22.	
**	1	900500	Mounting Screw Package	х
***	1	103865	Lever Arm Axle Package	

X designates items that are finished.

Note: For ordering parts provide the part number, description, total quantity and finish required.

88 Rim Devices (TP2) — Discontinued



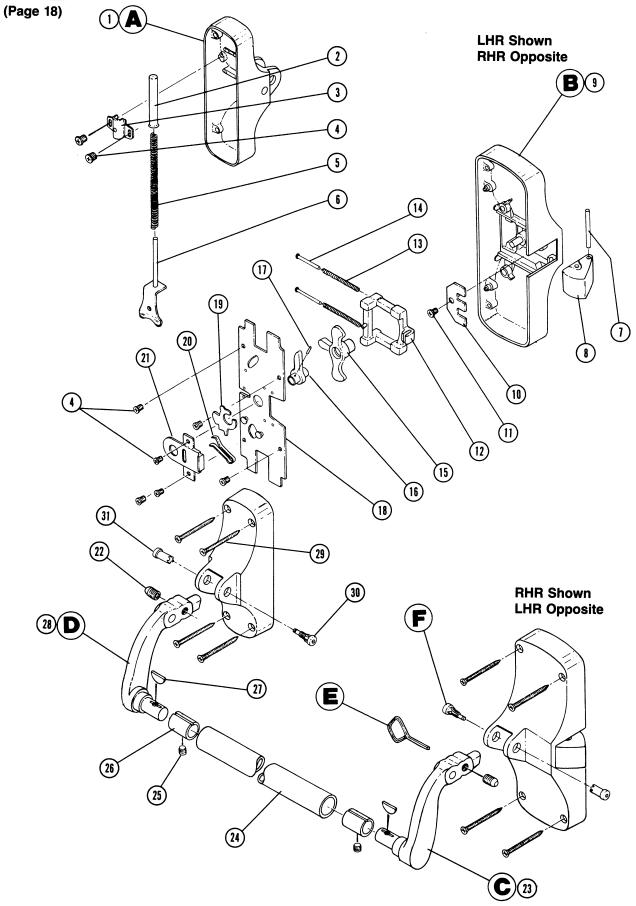
Parts List-88 Rim Device-TP2 Reference Illustration-Page 15

ltem	Qty.	Part No.	Description	
Α	1	101713	End Case AssyBrz.	X
Α	1	101714	End Case AssyAlum.	Х
Α	1	101715	End Case AssySt. Stl.	X
В	1	101677	Center Case AssyLH-Brz.	Х
В	1	101678	Center Case AssyLH-Alum.	X
В	1	101679	Center Case AssyLH-St. Stl.	X
в	1	101674	Center Case AssyRH-Brz.	X
В	1	101675	Center Case AssyRH-Alum.	X
В	1	101676	Center Case AssyRH-St. Stl.	X
С	1	100744	Lever Arm AssyRH-Brz.	X
С	1	100747	Lever Arm AssyRH-Alum.	X
С	1	101486	Lever Arm AssyRH-St. Stl.	X
D	1	100729	Lever Arm AssyLH-Brz.	Х
D	1	100746	Lever Arm AssyLH-Alum.	X
D	1	101487	Lever Arm AssyLH-St. Stl.	Х
Е	1	103868	Wedge Tite Key	
F	1	103865	Lever Arm Axle Package	
1	1	960517	End Case-Brz.	X
1	1	960518	End Case-Alum.	X
1	1	960519	End Case-St. Stl.	X
2	1	951081	Spring Tube	
3	1	951910	Spring Tube Bracket	
4	7	963094	#8-32 ×5⁄16″ PPHMS–Thd. Form.	
5	1	953630	Spring	
6	1	107682	Spring Stop Sub-Assy.	
7	1	959010	Cylinder Locknut	
8	1	966198	Cylinder Locator	
9	1	952220	Cylinder Spacer	
10	1	945501	Latch Bolt Axle	
11	1	100751	Latch Bolt Sub-Assy.	Х
12	1	101659	Center Case Sub-AssyLH-Brz.	X
12	1	101660	Center Case Sub-AssyLH-Alum.	X
12	1	101661	Center Case Sub-AssyLH-St. Stl.	X
12	1	101656	Center Case Sub-AssyRH-Brz.	X
12	1	101657	Center Case Sub-AssyRH-Alum.	X
12	1	101658	Center Case Sub-AssyRH-St. Stl.	X
13	1	960675	Latch Retainer Plate	
14	1	963098	#10-24×⁵⁄16″ Lg. PPHMS-Thd. Form.	
15	1	952280	Latch Tail	
16	2	966762	Latch Tail Spring	

Item	Qty.	Part No.	Description	¥
17	2	963099	⅓″×1¼″ Lg. Rd. Hd. Rivet	
18	1	951960	Master Cam	
19	1	952070	Thumbpiece Lift	
20	1	951980	NL Cylinder Cam LH	
20	1	951981	NL Cylinder Cam RH	
21	1	100859	Back Plate AssyLH-Brz. & St. Stl.	х
21	1	101017	Back Plate AssyLH-Alum.	х
21	1	100369	Back Plate AssyRH-Brz. & St. Stl.	х
21	1	101020	Back Plate AssyRH-Alum. & St. Stl.	х
22*	1	963096	#8-32×% ["] FPHMS−Thd. Form.	
23*	1	960856	Auxiliary Back Plate-Brz. & St. Stl.	X
23*	1	960857	Auxiliary Back Plate-Alum.	х
24	1	968485	Dog Screw	-
25	1	101444	Lever Arm & Adaptor AssyRH-Brz.	х
25	1	101446	Lever Arm & Adaptor AssyRH-Alum.	х
25	1	101479	Lever Arm & Adaptor AssyRH-St. Stl.	х
26	1	060275	Cross Bar Tube-Std271/2" Lg.	
26	1	061275	Cross Bar Tube-Knurled-Std271/2" Lg.	
26	1	060295	Cross Bar Tube-Std291/2" Lg.	
26	1	061295	Cross Bar Tube-Knurled-291/2" Lg.	
26	1	060360	Cross Bar Tube-Std36" Lg.	
26	1	061360	Cross Bar Tube-Knurled-36" Lg.	
26	1	060420	Cross Bar Tube-Std42" Lg.	
26	1	061420	Cross Bar Tube-Knurled-42" Lg.	
26	1	060500	Cross Bar Tube-Custom- (Longer than 42")	
26	1	061500	Cross Bar Tube-Custom-Knurled- (Longer than 42")	
27	1	963851	Wedge Tite Adaptor Screw (⁵/16″-18×5%″ Set Scr.)	
28	1	965676	Tube Attaching Ring	
29	1	956520	Attaching Ring Wedge	
30	1	101445	Lever Arm & Adaptor AssyLH-Brz.	Х
30	1	101447	Lever Arm & Adaptor AssyLH-Alum.	Х
30	1	101480	Lever Arm & Adaptor AssyLH-St. Stl.	Х
31**	8	965291	#10-12×10-24×2 OPHCS-Brz.	
31**	8	965292	#10-12×10-24×2 OPHCS-St. Stl.	
32***	2	969572	88 Axle-Male	
33***	2	969573	88 Axle-Female	
*			Items #23 and #4 are included in Back Plate Assy. Item #21.	
**	1	900500	Mounting Screw Package	
***	1	103865	Lever Arm Axle Package	

88 Rim Devices (NL-HB) — Discontinued





Parts List-88 Rim Device-NL-HB

Reference Illustration-Page 17

Item	Qty.	Part No.	Description	
Α	1	101713	End Case AssyBrz.	X
Α	1	101714	End Case AssyAlum.	X
A	1	101715	End Case AssySt. Stl.	X
в	1	101671	Center Case AssyBrz.	x
В	1	101672	Center Case AssyAlum.	X
в	1	101673	Center Case AssySt. Stl.	X
С	1	100744	Lever Arm AssyRH-Brz.	x
С	1	100747	Lever Arm AssyRH-Alum.	X
С	1	101486	Lever Arm AssyRH-St. Stl.	х
D	1	100729	Lever Arm AssyLH-Brz.	х
D	1	100746	Lever Arm AssyLH-Alum.	х
D	1	101487	Lever Arm AssyLH-St. Stl.	X
Е	1	103868	Wedge Tite Key	
F	1	103865	Lever Arm Axle Package	
1	1	960517	End Case-Brz.	х
1	1	960518	End Case-Alum.	x
1	1	960519	End Case-St. Stl.	x
2	1	951081	Spring Tube	
3	1	951910	Spring Tube Bracket	
4	8	963094	#8-32×5⁄16" PPHMS–Thd. Form.	
5	1	953630	Spring	
6	1	107682	Spring Stop Sub-Assy.	
7	1	945501	Latch Bolt Axle	
8	1	100751	Latch Bolt Sub-Assy.	X
9	1	101653	Center Case Sub-AssyBrz.	х
9	1	101654	Center Case Sub-AssyAlum.	x
9	1	101655	Center Case Sub-AssySt. Stl.	х
10	1	960675	Latch Retainer Plate	
11	1	963098	#10-24×5⁄16″ PPHMS-Thd. Form.	
12	1	102553	Latch Tail Sub-Assy.	
13	2	966762	Latch Tail Spring	
14	2	963099	1⁄8″×11⁄4″ Rd. Hd. Rivet	
15	1	951960	Master Cam	
16	1	951940	Hold Back Cylinder Cam	
17	1	963628	3⁄32″×3⁄8″ Roll Pin	

Item	Qty.	Part No.	Description	
18	1	956861	Back Plate-Brz.	
19	1	951930	Hold Back Cam	
20	1	952250	Hold Back Spring	
21	1	960856	Auxiliary Back Plate-Brz.	x
21	1	960857	Auxiliary Back Plate-Alum.	x
22	1	968485	Dog Screw	
23	1	101444	Lever Arm & Adaptor AssyRH-Brz.	x
23	1	101446	Lever Arm & Adaptor AssyRH-Alum.	x
23	1	101479	Lever Arm & Adaptor AssyRH-St. Stl.	x
24	1	060275	Cross Bar Tube-Std271/2" Lg.	x
24	1	061275	Cross Bar Tube-Knurled-Std271/2" Lg.	х
24	1	060295	Cross Bar Tube-Std291/2" Lg.	x
24	1	061295	Cross Bar Tube-Knurled-291/2" Lg.	x
24	1	060360	Cross Bar Tube-Std36" Lg.	x
24	1	061360	Cross Bar Tube-Knurled-36" Lg.	х
24	1	060420	Cross Bar Tube-Std42" Lg.	x
24	1	061420	Cross Bar Tube-Knurled-42" Lg.	х
24	1	060500	Cross Bar Tube-Custom- (Longer than 42")	x
24	1	061500	Cross Bar Tube-Custom-Knurled- (Longer than 42")	x
25	1	963851	Wedge Tite Adaptor Screw (⁵/₁e″-18×5%″ Set Scr.)	
26	1	965676	Tube Attaching Ring	
27	1	956520	Attaching Ring Wedge	
28	1	101445	Lever Arm & Adaptor AssyLH-Brz.	х
28	1	101447	Lever Arm & Adaptor AssyLH-Alum.	х
28	1	101480	Lever Arm & Adaptor AssyLH-St. Stl.	х
29*	8	965291	#10-12 \times 10-24 \times 11/4" \times 2 OPHCS – Brz.	х
29*	8	965292	#10-12 \times 10-24 \times 11/4" \times 2 OPHCS–St. Stl.	х
30**	2	969572	88 Axle-Male	
31**	2	969573	88 Axle-Female	
*	1	900500	Mounting Screw Package	x
**	1	103865	Lever Arm Axle Package	

X designates items that are finished.

Note: For ordering parts provide the part number, description, total quantity and finish required.

E-88 Rim Devices (K) Backplate Assemblies

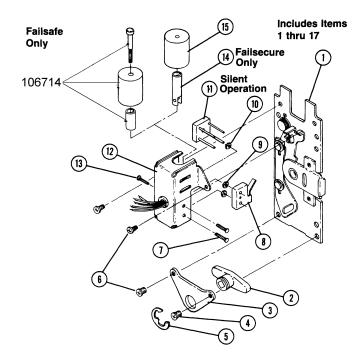
Parts List-Back Plate Assys. E-88K, E-88K-FEH

ltem	Qty.	Part No.	Description	
1	1	106706	Back Plate & Sole. AssyFS E -RH	х
1	1	106707	Back Plate & Sole. Assy-F.S.ELH	х
1	1	106715	Back Plate & Sole Assy-F.SRH	x
1	1	106716	Back Plate & Sole AssyF.SLH	х
1	1	107908	Back Plate & Sole. Assy -FS.E -S O -RH	х
1	1	107910	Back Plate & Sole Assy-FS E -S OLH	х
1	1	107912	Back Plate & Sole. AssyF.SS.O -RH	х
1	1	107914	Back Plate & Sole Assy-FS-S.O-LH	х
2	1	951950	Knob Cam	
3	1	965418	Knob Cam Bracket	
4	1	963712	#8-32×3%" Lg PPHMS-Thd. Form	
5	1	963103	Snap Ring-Truarc #5133-62	
6	6	963094	#8-32×5/16" Lg PPHMS-Thd Form	
7	2	963798	#2-56×1⁄2" Lg PPHMS	
8	1	106701	Switch Assembly	
9	2	963799	#2-56 Hex Nut	
10	1	963740	#6-32 Hex Nut	
11	1	990153	Bridge Rectifier	
12	1	968161	Solenoid Housing-RH	
12	1	968162	Solenoid Housing-LH	
13	1	963691	#6-32×¾″ PPHMS	
14	1	106700	Plunger Assy.	

Fail Secured (F.S.E.): Trim locks when power is off.

Fail Safe (F.S.): Trim unlocks when power is off.

Conversion between F.S. & F.S.E. requires complete backplate Assy.



X designates items that are finished. Note. For ordering parts provide the part number, description, total quantity and finish required.

E-88 Rim Devices (TP) Backplate Assemblies Parts List-Back Plate Assys. E-88TP, E-88TP-FEH

Item	Qty.	Part No.	Description	
1	1	106723	Back Plate & Sole AssyF.S.ERH	X
1	1	106724	Back Plate & Sole. AssyFS ELH	x
1	1	106731	Back Plate & Sole. AssyF.SRH	x
1	1	106732	Back Plate & Sole AssyF.SLH	x
1	1	107907	Back Plate & Sole. AssyF.S ES ORH	x
1	1	107909	Back Plate & Sole AssyF.S.ES.OLH	X
1	1	107911	Back Plate & Sole. AssyF.SRH	x
1	1	107913	Back Plate & Sole. AssyF.SLH	x
2	2	963859	#2-56×1⁄2" Lg. PPHMS	
3	1	106701	Switch Assy.	
4	2	963799	#2-56 Hex Nut	
5	1	963740	#6-32 Hex Nut	
6	1	990153	Bridge Rectifier	
7	1	967381	Solenoid Housing	
8	1	963691	#6-32×¾″ Lg. PPHMS	
9	4	963094	#8-32×5⁄16" Lg. PPHMA-Thd. Form.	
10	1	106700	Plunger Assy.	
11	1	967386	Solenoid	
12	1	967394	Plunger Body	
13	1	967392	Plunger Cap	

Fail Secured (F.S.E.): Trim locks when power is off. Fail Safe (F.S.): Trim unlocks when power is off. Conversion between F.S. & F.S.E. requires complete backplate Assy.

> Includes Items (1)1 thru 13 Failsafe (13 10 Fans Only Failsecure Only Silent (11 6 Operation (5) Failsafe (12) Only (4 3 Rivets

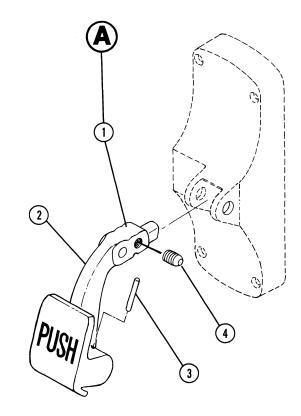
X designates items that are finished.

Note: For ordering parts provide the part number, description, total quantity and finish required.

88 Rim Paddle Devices — Discontinued

Parts List-88 Rim Paddle Devices

Item	Qty.	Part No.	Description	
А	1	103901	88 L/Arm & Paddle Assy. RH-Brz.	X
Α	1	103902	88 L/Arm & Paddle Assy. RH-Alum.	X
Α	1	103903	88 L/Arm & Paddle Assy. RH-St. Stl.	x
А	1	103904	88 L/Arm & Paddle Assy. LH-Brz.	X
Α	1	103905	88 L/Arm & Paddle Assy. LH-Alum.	x
Α	1	103906	88 L/Arm & Paddle Assy. LH-St. Stl.	x
1	1	960408	Paddle Lever Arm RH-Brz.	x
1	1	960409	Paddle Lever Arm RH-Alum.	х
1	1	961006	Paddle Lever Arm RH-St. Stl.	х
1	1	960406	Paddle Lever Arm LH-Brz.	Х
1	1	960407	Paddle Lever Arm LH-Alum.	х
1	1	961005	Paddle Lever Arm LH-St. Stl.	Х
2	1	960186	Paddle RH-Brz.	Х
2	1	960187	Paddle RH-Alum.	х
2	1	960188	Paddle RH-St. Stl.	Х
2	1	960189	Paddle LH-Brz.	X
2	1	960190	Paddle LH-Alum.	х
2	1	960191	Paddle LH-St. Stl.	x
3	1	963577	5⁄32"×11/4" Spirol Pin	



X designates items that are finished.

Note: For ordering parts provide the part number, description, total quantity and finish required.

88 Series Rim Panic and Fire Exit Hardware Device Product Maintenance

Although the 88 series Rim devices are designed for many years of service and maintenance requirements are minimal, proper care at regular intervals will help to extend the service life of the product for many more years. This is especially important in extremely heavy traffic areas or adverse weather conditions where frequent operational inspection, cleaning and lubrication of working components is recommended.

Periodic Inspection:

- Check the device for smoothness of operation. Any binding or dragging may indicate worn parts or the need for lubrication.
- Check the device for full extension of the Latch Bolt (3/4") and full retraction during operation. Short extension may indicate binding, and insufficient retraction would indicate worn parts. The latch bolt should also retract fully when dogged.
- Check the deadlocking function (DL & FEH devices) by depressing the latch bolt when engaged with the strike. If the latch bolt fully retracts, strike adjustments may be necessary.

Appearance Care (as necessary):

The 88 Rim device finishes are durable and should not require special attention for many years, although periodic cleaning may be recommended in high traffic areas or when devices are exposed to adverse climate conditions.

- A. Non-Lacquered finishes (Bronze) The device should be wiped with a small amount of vegetable oil on a soft cloth.
- B. Lacquered Finishes (Bronze & Aluminum) Wiping with a soft damp cloth is sufficient to clean these devices.
- C. Stainless Steel Finishes These devices may be cleaned with a mild soap or non-abrasive cleaner.

Lubrication:

Devices are lubricated before delivery. Periodic lubrication can add years to product life by inhibiting excessive wear of working parts. For normal to heavy traffic areas a good quality commercial grease is sufficient for proper device operation. For devices exposed to adverse weather conditions or an abnormally high exposure to dust and dirt, a graphite or silicone-based lubricant can be used at more frequent intervals.